DOMESTIC VIOLENCE RESTRAINING ORDER

Forms included in this packet:				
This packet DV-500-INFO DV-505-INFO		This packet	Instructions	
		DV-500-INFO	Can a Domestic Violence Restraining Order Help Me?	
		DV-505-INFO	How to Ask for a Domestic Violence Restraining Order	
		DV-100	Request for Domestic Violence Restraining Order	
	IRED	DV-109	Notice of Court Hearing	
	REQUIRED	DV-110	Temporary Restraining Order	
то		CLETS-001	Confidential Information for Law Enforcement	
COMPLETE		DV-101	Description of Abuse	
AND FILE		DV-105	Request for Child Custody and Visitation Orders	
	٩٢	DV-105(A)	City and State Where Children Lived	
	OPTIONAL	DV-108	Request for Orders to Prevent Child Abduction	
	8	DV-140	Child Custody and Visitation Order	
		DV-145	Order to Prevent Child Abduction	
		FL-150	Income and Expense Declaration	
		DV-120-INFO	How Can I Respond to a Request for Domestic Violence Restraining Order?	
		DV-120	Response to Request for Domestic Violence Restraining Order	
TO SERVE	REQUIRED	DV-800-INFO	How Do I Turn In, Sell, or Store My Firearms, Firearm Parts, and Ammunition?	
(LEAVE BLANK)	_	DV-800	Receipt for Firearms, Firearm Parts, and Ammunition	
		DV-250	Proof of Service by Mail	
	OPTIONAL	DV-125	Response to Request for Child Custody and Visitation Orders	
		DV-200-INFO	What is "Proof of Personal Service"?	
TO READ)	DV-520-INFO	Get Ready for Your Restraining Order Court Hearing	
		DV-530-INFO	How to Enforce Your Restraining Order	
TO FILE		DV-200	Proof of Personal Service	

Domestic Violence Restraining Order

This is an instructional guide to filing a **Request for Domestic Violence Restraining Order**, designed to explain the necessary steps for filing your paperwork and obtaining a restraining order.

Completing Forms:

Fillable, printable pdf versions of the Judicial Council forms contained in this packet are available online at https://www.courts.ca.gov/forms.htm. You can type the forms and print them out for filing.

You can also use LawHelp Interactive, which is a website that helps you fill out legal documents for free, based on your answers to a series of questions. Details are available at:

https://lawhelpinteractive.org/Interview/GenerateInterview/4871/engine

Self Help Resource Center:

If you do not have an attorney representing you, free assistance is available. Please contact the Self-Help Resource Center, also known as the Family Law Facilitator. The Self-Help Resource Center will provide instructions on how to complete the forms and how to properly serve notice on all the necessary parties. They can answer your procedural questions and explain the court process but **CANNOT** provide legal advice or represent you in court. The Self-Help Resource Center can be reached at (559) 737-5500 and selfhelp@tulare.courts.ca.gov, and offices are located at:

- County Civic Center: 221 S. Mooney Blvd., Room 203, Visalia CA 93291
- South County Justice Center: 300 E. Olive Ave., Porterville, CA 93257

Other Resources:

If you have further questions or concerns, you may wish to consult with an attorney or use the assistance of a paralegal or typing service. You may also conduct self-research at:

- California Courts' Self-Help website: https://selfhelp.courts.ca.gov/
- Tulare County Law Library: https://tularecounty.ca.gov/lawlibrary/
 - The Tulare County Law Library is located on the ground floor of the County Civic Center, and Law Library computer terminals are available in the Self-Help Resource Center in the South County Justice Center.
- Sacramento County Public Law Library: https://saclaw.org/

INSTRUCTIONS

This packet contains the forms you need to request a Domestic Violence Restraining Order. These instructions will explain how to complete these forms and the process of submitting them to the Clerk for filing.

No Fee: There is **no** fee to file these forms.

Before filling out the necessary forms, read the following information sheets which provide general information about what constitutes domestic violence, the required relationship for a domestic violence restraining order, and the process of obtaining a domestic violence restraining order:

- DV-500-INFO Can A Domestic Violence Restraining Order Help Me?
- DV-505-INFO How to Ask for a Domestic Violence Restraining Order

STEP 1: COMPLETE THE FORMS

Required forms: The following forms are required to request a Domestic Violence Restraining Order.

- DV-100 Request for Domestic Violence Restraining Order
- DV-109 Notice of Court Hearing
- DV-110 Temporary Restraining Order
- CLETS-001 Confidential Information for Law Enforcement

<u>Optional forms</u>: If you are requesting additional orders, such as custody and visitation, child support, or spousal support, you will need to complete and file additional forms.

- Attach the following forms to the DV-100 Request for Domestic Violence Restraining Order:
 - DV-105 Request for Child Custody and Visitation Orders
 - DV-105(A) City and State Where Children Lived
 - DV-108 Request for Orders to Prevent Child Abduction
- Attach the following forms to the DV-110 Temporary Restraining Order:
 - DV-140 Child Custody and Visitation Order
 - O DV-145 Order to Prevent Child Abduction
- File separately: FL-150 Income and Expense Declaration

Detailed instructions for completing and filing your forms are included below.

- 1. DV-100 Request for Domestic Violence Restraining Order:
 - Section 1: Write in your name, age, and address where you can reliably receive mail.
 - Note: If you do not want the Restrained Party to know where you live, do not write your home address here because this document must be served on the Restrained Party. For privacy, you may use another person's address or a P.O. Box.
 - **Section 2**: Write in the name and identifying information of the person you are asking the court to restrain. Fill in as much of the requested information as you know.

- **Section 3:** Check the box that describes your relationship to the person you are asking to restrain. If you do not have one of the listed relationships, do not complete the rest of this form. You may be eligible for another type of restraining order. See the Clerk of Court to ask about a *Civil Harassment Restraining Order* or *Elder and Dependent Abuse Restraining* Order.
- **Section 4**: In 4(a), provide details of any restraining orders that are currently in place, or have expired in the last 6 months. In 4(b), provide details on any court cases you have with the Restrained Person.
- **Section 5**: Describe the most recent abuse that made you feel you need a restraining order, and the frequency of this abuse.
- **Section 6**: If the person you are asking to restrain has abused you in a different way from the behavior you described in Section 5, add details here.
- **Section 7**: If you want the judge to know about any additional information or different behavior by the person you are asking to restrain, add details here.
 - If you need additional space to describe the abuse, use form DV-101 Description of Abuse (included in this packet), or attach a separate sheet of paper with "Describe Abuse" at the top.
- **Section 8:** If you are asking the court to protect other people such as your children, family, or other household members, list them in 8(b)(1) and explain in 8(b)(2) why they need protection.
- **Section 9:** Check the appropriate box if the person you are asking to restrain has any guns or ammunition.
- **Sections 10 through 22**: In these sections, check the box for any specific orders you want the court to make now.
 - If you are requesting custody and visitation orders, complete and attach form DV-105 –
 Request for Child Custody and Visitation Orders.
 - If the children have not lived together for the past 5 years, complete and attach form DV-105(A) – City and State Where Children Lived.
 - If you are requesting orders to prevent the other parent's travel with the children,
 complete and attach form DV-108 Request for Orders to Prevent Child Abduction.
- Sections 23 through 28: In these sections, check the box for any specific orders you want the court to make at your court date.
 - The court can order restitution for loss of earnings, out of pocket expenses (such as medical care or temporary housing) and other expenses you have incurred because of the abuse. If you want the court to order restitution, attach receipts or bring copies to your hearing.
 - If you are requesting child or spousal support orders, complete and file form
 FL-150 Income and Expense Declaration.
- Section 31: Write the number of additional papers or forms you've attached.
 - Note: Attach a copy of your **Emergency Protective Order** if one has been granted.
- Section 32: Date, write your name and sign on this section.

2. DV-109 - Notice of Court Hearing:

• Fill in sections 1 and 2 only. The Clerk will fill in the rest.

3. DV-110 – Temporary Restraining Order:

- Fill in sections 1, 2, and 3. The Clerk will fill in the rest.
- If you are requesting custody and visitation orders, complete and attach form DV-140 Child Custody and Visitation Order (complete sections 1 through 3 only).
- If you are requesting orders to prevent the other parent's travel with the children, complete and attach form **DV-145 Order to Prevent Child Abduction** (complete sections 1 and 2 only).

4. CLETS-001 - Confidential Information for Law Enforcement

• Fill in your personal information, information about the person to be restrained, whether any guns or firearms or ammunition in their possession; and information about any persons you are asking to be protected under the restraining order.

STEP 2: FILE THE DOCUMENTS

Return your completed forms and copies (as indicated below) to the Visalia Courthouse, Clerk of the Court, located at 221 S. Mooney Blvd, Room 201, Visalia, CA 93291, or the South County Justice Center, Court Clerk's window, located at 300 E. Olive Ave, Porterville, CA 93257.

- DV-100 Request for Domestic Violence Restraining Order (with any attachments): Original and 2 copies.
- **DV-109 Notice of Court Hearing:** Original only.
- **DV-110 Temporary Restraining Order** (with any attachments): Original only.
- CLETS-001 Confidential Information for Law Enforcement: Original only.
- **FL-150 Income and Expense Declaration** (file if you are requesting child support or spousal support orders): Original and 2 copies.

The Court Clerk will file the forms and send them to the judge for review right away. The judge will carefully consider your request and will grant a temporary restraining order (TRO) if it appears necessary to keep you safe until the hearing, which will be set approximately three weeks from the filing date of your Request. After the court makes a decision, the clerk will call to let you know your paperwork may be picked up. You will receive copies of the **DV-109 – Notice of Court Hearing** and certified copies of the **DV-110 – Temporary Restraining Order**. Review the forms carefully to see if the court granted or denied the TRO.

STEP 3: SERVE THE DOCUMENTS

Once you get your forms back from the court, have someone "serve" a copy of your documents on the person to be restrained. The person to be restrained must be served 5 calendar days (or the amount of time listed on form **DV-109 – Notice of Hearing**) before the hearing.

For more information on how to go about serving the person to be restrained, read form **DV-200-INFO – What is** "**Proof of Personal Service**"? The person serving the documents will complete form **DV-200 – Proof of Personal Service**. File the completed **DV-200 – Proof of Personal Service** with the Clerk of the Court.

The Sheriff's Department can also serve the documents at no charge to you. The Sheriff's Civil Division is located at the County Civic Center, at 221 S. Mooney Blvd., Room 102, Visalia CA 93291. Provide two copies of each form you want the Sheriff's Department to serve. Be sure to check with their office to determine whether service was successful, and if the Proof of Service has been filed.

The person to be restrained needs to be served copies of the following forms that you filed:

- DV-100 Request for Domestic Violence Restraining Order
- DV-109 Notice of Hearing
- DV-110 Temporary Restraining Order
- FL-150 Income and Expense Declaration (if you filed this form)

The person to be restrained also needs to be served the following <u>blank</u> forms:

- DV-120-INFO How Can I Respond to a Request for Domestic Violence Restraining Order?
- DV-120 Response to Request for Domestic Violence Restraining Order
- DV-800-INFO How Do I Turn In, Sell, or Store My Firearms, Firearm Parts, and Ammunition?
- DV-800 Receipt for Firearms, Firearm Parts, and Ammunition
- DV-250 Proof of Service by Mail

If you requested orders for custody and visitation, or support orders, also serve blank forms of:

- DV-125 Response to Request for Child Custody and Visitation Orders
- FL-150 Income and Expense Declaration

STEP 4: ATTEND THE HEARING

You will need to appear at your court date that is listed on Section 3 of form **DV-109 – Notice of Hearing.** You can appear remotely or in person. For information on how to appear remotely, visit the following website: https://www.tulare.courts.ca.gov/online-services/request-remote-hearings.

For information on how to get ready for your hearing, read form **DV-520-INFO** – **Get Ready for Your Restraining Order Court Hearing**. At the hearing, the court will either grant or deny your request for a restraining order, or set a further "contested" hearing where both parties can bring evidence to support their side of the story. If a further hearing is set and a temporary restraining order was granted, the court may extend the temporary restraining order until the next court date.

If a restraining order is granted, read form **DV-530-INFO** – **How to Enforce Your Restraining Order**, for information on how to report violations, and who should receive copies of the restraining order.

FURTHER ASSISTANCE

The National Domestic Violence Hotline provides free and private safety tips. Help is available every day, 24 hours a day. Visit online at www.thehotline.org, or call (800) 799-7233; (800) 787-3224 (TTY).

DV-500-INFO Can a Domestic Violence Restraining Order Help Me?

What is a "domestic violence restraining order"?

It is a court order that can help protect people who have been abused by someone they've had an intimate relationship with, are closely related to, or have lived with as more than just roommates.

How can a restraining order help me?

A judge can order the restrained person to:

- Not contact you, your children or relatives, or people you live with;
- Stay away from you, your children or relatives, or people you live with, your home, your job, etc.;
- Not have any firearms (guns, including "ghost guns"), firearm parts, or ammunition;
- Move out of a home that you live in;
- · Obey child custody and visitation orders;
- Pay child support;
- Pay spousal support;
- Pay debt for property; and
- Give you control of property (examples: cell phone, car, home).

Does this request cost money to file?

No, filing this request with the court is free.

How long can a restraining order last?

If the judge makes a temporary order, it will last until your hearing date (court date). Your hearing is usually three weeks after you turn in your court papers. At your hearing, the judge will decide whether to grant you a long-term restraining order that can last up to five years.

How soon can I get the order?

If you decide to ask for a restraining order, you will need to complete court papers. Once you turn in your court papers, a judge will decide the same day or next business day on whether to grant you a temporary restraining order.

How old must I be to ask for one?

To ask for a restraining order on your own, you must be 12 years old or older. In some cases, the judge may ask that an adult (someone 18 years old or older), like a trusted relative, help you in your case.

What if I don't have a green card?

You can get a restraining order even if you are not a U.S. citizen. If you are worried about deportation, you may want to talk with an immigration lawyer.

Can a restraining order protect my children?

Yes, you can ask the judge to protect your children. If you are asking for a restraining order against someone you have children with, you can also ask the judge to make child custody and visitation orders. And if you think that the other parent might abduct (kidnap) your children, you can ask for orders to prevent kidnapping.

Can I use a restraining order to get divorced or terminate a registered domestic partnership?

No. These forms will not end your marriage or registered domestic partnership. You must file other forms to end your marriage or registered domestic partnership.

DV-500-INFO Can a Domestic Violence Restraining Order Help Me?

Am I eligible?

To qualify for a domestic violence restraining order, you must have a (1) required relationship and (2) show that the person you want a restraining order against has been abusive.

Required relationship

- Your spouse, ex-spouse, registered domestic partner, or ex-registered domestic partner;
- Someone you have a child with;
- Your parent, child, sibling, or grandparent (includes in-laws and step relationships);
- Someone you live with or used to live with (more than just roommates);

Abuse

Abuse can be spoken, written, or physical. It can be physical, sexual, or emotional. It includes threats to harm you or your family, stalking, harassment, destroying personal property, repeated contact, and disturbing the peace.

What does disturbing the peace mean?

It means to destroy someone's mental or emotional calm. Disturbing the peace includes coercive control. Coercive control means a number of acts that unreasonably limit the free will and individual rights of any person. Examples include:

- Isolating someone from their friends, relatives, or other support;
- Keeping them from food or basic needs;
- Controlling or keeping track of them, including their movements, contacts, actions, money, or access to services;
- Threats to immigration status;
- Making them do something that they don't want to do; and
- Controlling or interfering with someone's contraception (birth control, condoms); pregnancy or ability to become a parent; or access to health information.

What if I don't qualify for a domestic violence restraining order?

There are other kinds of restraining orders you can ask for. Here are some examples:

- <u>Civil harassment order</u> (can be used for neighbors, roommates, cousins, uncles, and aunts).
- Dependent adult or elder abuse restraining order (if you are at least 65 or a dependent adult).
- <u>Gun violence restraining order</u> (to prevent someone from hurting themselves or others with a firearm).

Note that all restraining orders include a firearms and ammunition restriction. A gun violence restraining order gives limited protection because it only restrains the person from having firearms and ammunition. To learn more about other kinds of restraining orders, go to: https://selfhelp.courts.ca.gov/restraining-orders.

How do I ask for a domestic violence restraining order?

See form DV-505-INFO, *How to Ask for a Domestic Violence Restraining Order*. The forms are available online at *www.courts.ca.gov/forms*. If you want a paper copy, go to any California courthouse. You can also check with your county's law library.

Will I have a court hearing (court date)?

Yes. The court will give you a day and time to attend court. If you want to attend court remotely (by phone or videoconference), go to the court's website to find out how to attend remotely. To learn more about what to expect at your hearing, read form DV-520-INFO, Get Ready for Your Restraining Order Court Hearing, or go to: https://selfhelp.courts.ca.gov/DV-restraining-order/prepare-court-date.

DV-500-INFO Can a Domestic Violence Restraining Order Help Me?

Do I need a lawyer to make this request?

No, but this type of request can be hard to get through on your own. Free help may be available at your local court's self-help center. (See below.)

Where can I find a self-help center?

Find your local court's self-help center at www.selfhelp.courts.ca.gov/find. Self-help center staff will not act as your lawyer but may be able to give you information to help you decide what to do in your case, and help you with the forms.

What if I need an interpreter?



If you decide to ask for a restraining order, you will need to talk to a judge. If you need an interpreter, use form INT-300 to request an interpreter or ask the court clerk how you can request one.

I have a disability. How can I get help?

You may use form MC-410 to request assistance. Contact the disability or ADA coordinator at your local court for more information.

Request for Accommodations



Assistive listening systems, computer-assisted real-time captioning, or sign language interpreter services are available if you ask at least five days before the hearing. Contact the clerk's office or go to www.courts.ca.gov/ forms.htm for Disability Accommodation Request (form MC-410). (Civil Code section 54.8.)

Confidential Address Program

If you are a victim of domestic violence or live with a victim of domestic violence, there is a special program called Safe At Home that you can apply for. It is a free program that would help you keep your address private. To learn more about the program, go to: https://www.sos.ca.gov/registries/safe-home/. Note that it may take several weeks to be approved.

For more information on other steps of the process

- Form DV-505-INFO, How to Ask for a Domestic Violence Restraining Order
- Form DV-200-INFO, What Is "Proof of Personal Service"?
- Form DV-520-INFO, Get Ready For Your Restraining Order Court Hearing
- Form DV-530-INFO, How to Enforce Your Restraining Order

Information about the court process is also available online

https://selfhelp.courts.ca.gov/DV-restraining-order/ process.

Where can I find other help?

The National Domestic Violence Hotline provides free and private safety tips. Help is available every day, 24 hours a day, and in over 100 languages. Visit online at www.thehotline.org or call 1-800-799-7233; 1-800-787-3224 (TTY).

DV-505-INFO

How to Ask for a Domestic Violence Restraining Order

Part 1: Complete court forms

You will need to complete at least three forms to ask for a domestic violence restraining order:

Required forms:

- Form DV-100;
- Form DV-109;
- Form DV-110; and
- Form CLETS-001.

Optional forms:

If you have a child or children with the other side, you can ask for additional protection, like child custody orders. To make these requests, you must complete two more forms:

- Form DV-105; and
- Form DV-140.

If you want to ask for child support or spousal support, make the request on form DV-100 (see item (24) or (25)) and complete one more form:

• Form FL-150.

Most court forms are public documents. What does "public" mean?

When you file papers with the court, those papers become "public." This means that anyone may ask the court to see the information you put on your papers. Also, the person you are asking for protection from will see all the information on your court papers, because you will have to have these papers personally delivered to the them. This is called "personal service," and more information is available on form DV-200-INFO, What Is "Proof of Personal Service"?

How old must I be to ask for my own restraining order against someone?

To ask for a restraining order, you must be 12 years old or older. In some cases, the judge may ask that an adult (someone 18 years old or older), like a trusted relative, help you in your case.

Tips for completing form DV-100

Required relationship

At item (3), you must have one of the listed relationships between you and the person you want protection from. If none apply, go to https://selfhelp.courts.ca.gov/restraining-orders. for information on other types of restraining orders you might qualify for.

Describe the abuse

At items (5) – (7), you must describe the abuse that happened. This part is important, because a judge will decide whether to give you a restraining order based on the information you give. For more information of what abuse means under the law, see form DV-500-INFO, Can A Domestic Violence Restraining Order Help Me?

I don't want people to see my address

You may not want someone to be able to see certain information, like your address. You do not have to give the address to where you live on form DV-100, item ①. You can use a different address, like a friend's address or P.O. box. Just be sure to get the person's permission to use their address first, because any papers the court or other side mails to you will go to the address you list in item ①. And make sure that person will tell you right away if you get mail from the court.

I don't want people to see information I provide about a child (minor)

You can ask the court to make some of the information you provide about a child private (confidential). If the court makes information about a child private, the public will not be able to see this information on your court papers. See form DV-160-INFO for help with asking the court to make a child's information private.



DV-505-INFO

How to Ask for a Domestic Violence Restraining Order

What if the other side has firearms (guns) or ammunition?

In item (9), list information you have about any firearms (guns), firearm parts, or ammunition that the other side might own or have access to. This information is important to the judge. The judge can notify law enforcement about any firearms, including illegal or untraceable firearms called "ghost guns."

Once notified, law enforcement must do what they can to get the firearms if there is a restraining order in place.

What does "Other orders" (item (14)) mean?

This section allows you to make any special requests that you need to prevent more abuse by the other side.

What is the difference between "Pay Debts Owed for Property (item (22)) and "Pay Expenses Caused by the Abuse (item (23))?

If you want the other side to pay a debt owed for property, like a car or mortgage, you can make this request at item (22). If you want the other person to pay you back for damage that happened because of their abuse, like breaking your cellphone or for medical bills, you can make this request at item (23).

What is "Spousal Support" (item (25))?

If you are married to the person you want protection from or in a registered domestic partnership, you can ask a judge to order them to pay you spousal support. The amount of spousal support depends on different factors, including how much you make versus how much the other side makes. It is important to know that in California, you cannot get spousal support for "common law" marriages, where parties have lived like a married couple but never legally married. California does not recognize "common law" marriage.

What is a "Batterer Intervention Program" (item (27))?

In most cases, it is a year-long program that helps a person recognize abusive behavior so that they will stop the abuse. Unlike anger management programs, the goal of batterer intevention programs is to stop a person from using power and control in their relationships. If ordered to complete the program by a judge, the restrained person will have to pay program fees. The program will keep track of progress and attendance.

Part 2: File your court papers

Filing is when you turn in your completed court papers to the court. To file your court papers, you can call the court clerk to find out which courthouse to go to. If you want to file online (e-file), check your local court's website for more information. To find your local court or their website, go to:

www.courts.ca.gov/find-my-court.htm.

Part 3: Get your papers from court

After you turn in your court papers, you will need to get them back from the court. Your papers will be ready the same day or the next business day. Ask the court clerk when your court papers will be ready. You may have to return to the courthouse to pick up your papers if the court cannot return them to you electronically. Look at your papers to see if the judge granted you a temporary restraining order, on form DV-110.

- ▶ If the judge **granted** you temporary protection and you want it to last longer, make sure you attend your court hearing (listed on form DV-109).
- ▶ If the judge **did not** grant you a temporary restraining order, the judge can grant you a restraining order at your court hearing (listed on form DV-109).

DV-505-INFO

How to Ask for a Domestic Violence Restraining Order

Part 4: Have someone serve your papers

You must have an adult personally give a copy of all your court papers to the person you want a restraining order against. It cannot be you or anyone listed on the restraining order. Serving papers can be a dangerous situation. If you want the sheriff to serve your papers, they will do so for free. For more information on service, read form DV-200-INFO, *What Is "Proof of Personal Service"?*

Part 5: Get ready for and go to your court hearing

At your court hearing, the judge will decide whether to grant you a long-term restraining order that can last up to five years. You have the option of attending your hearing in-person or remotely (by phone, or videoconference if available). For information on how to attend your hearing remotely, go to the court's website. Some courts may require advance notice. At the hearing, you and the other side will have the opportunity to tell your side of the story. For more information, read form DV-520-INFO, *Get Ready for the Restraining Order Court Hearing*. If you need more time to prepare your case, you may ask for a new court date. Read form DV-115-INFO, *How to Ask For a New Hearing Date*, for more information.

Information about the process is also available online

Where can I find free help?

Free legal help is available at your court's self-help center. Find your local court's self-help center at www.selfhelp.courts.ca.gov/find. Self-help center staff will not act as your lawyer but may be able to give you information to help you decide what to do in your case, and help you with the forms. Staff may also refer you to other agencies who may be able to help you.

What if I am worried about my safety?

The National Domestic Violence Hotline provides free and private safety tips. Help is available every day, 24 hours a day, and in over 100 languages. Visit online at *www.thehotline.org* or call 1-800-799-7233; 1-800-787-3224 (TTY).

Request for Domestic DV-100 Violence Restraining Order

Person Asking for Protection

b. Your age:

Instructions

To ask for a domestic violence restraining order, you will need to complete this form and other forms (see page 12 for list of forms). If this case includes sensitive information about a minor child (under 18 years old), see form DV-160-INFO, Privacy Protection For a Minor (Person Under 18 Years Old) Domestic Violence Prevention for more information on how to protect the child's information.

M F Nonbinary

e. Your lawyer's information (if you have one)

Person You Want Protection From

e form DV-160-INFO, Privacy Protection For a Minor (Person 18 Years Old) Domestic Violence Prevention for more information to protect the child's information.	
erson Asking for Protection	Fill in court name and street address: Superior Court of California, County of
Your name:	
Your age:	
Address where you can receive court papers	
(This address will be used by the court and by the person in 2 to send you official court dates, orders, and papers. For privacy, you may use another address like a post office box, a Safe at Home address, or another person's address, if you have their permission and can get your mail regularly. If you have a lawyer, give their information.)	Court fills in case number when form is filed. Case Number:
Address:	
City: State: Zip:	
Your contact information (optional)	
(The court could use this information to contact you. If you don't want to leave it blank or provide a safe phone number or email address. If you h	
Telephone: Fax:	
Email Address:	
Your lawyer's information (if you have one)	
Name: State Bar No.:	
Firm Name:	
erson You Want Protection From	
Full Names	

Clerk stamps date here when form is filed.

This is not a Court Order.

b. Age (give estimate if you do not know exact age):

a. Full Name: _

d. Gender:

e. Race: _

c. **Date of birth** (if known):

	Case Number:
_	<u> </u>
	Your Relationship to the Person in (2)
	(If you do not have one of these relationships with the person in 2), do not complete the rest of this form. You may be eligible for another type of restraining order. Learn more at https://selfhelp.courts.ca.gov/restraining-orders.)
	(Check all that apply)
	a. We have a child or children together (names of children):
	b.
	c.
	d. We are dating or used to date.
	e.
	f.
	Parent, stepparent, or parent-in-law Brother, sister, sibling, step-sibling, or sibling in-law
	☐ Child, stepchild, or legally adopted child ☐ Grandparent, step-grandparent, or grandparent-in-law
	☐ Child's spouse ☐ Grandchild, step-grandchild, or grandchild-in-law
	g. We live together or used to live together. (If checked, answer question below):
	Have you lived together with the person in (2) as a family or household (more than just roommates)?
	Yes No (If no, you do not qualify for this kind of restraining order unless you checked one of
	the other relationships listed above.)
$\left(\cdot \right)$	Other Restraining Orders and Court Cases
	a. Are there any restraining orders currently in place or that have expired in the last six months (examples: Did the police give you a restraining order that lasts a few days? Do you have one from the criminal court?)
	□ No
	Yes (If yes, give information below and attach a copy if you have one.)
	(1) (date of order): (date it expires):
	(2) (date of order): (date it expires):
	b. Are you involved in any other court case with the person in 2 ?
	□ No
	Yes (If you know, list where the case was filed (city, state, or tribe), the year it was filed, and case number.)
	Custody
	Divorce
	Juvenile (child welfare or juvenile justice):
	Criminal
	Guardianship
	Other (what kind of case?):
	This is not a Court Order.

Case Number:	

Describe Abuse

In this section, explain how the person in **2** has been abusive. The judge will use this information to decide your request. Listed below are some examples of what "abuse" means under the law. **It is not a complete list** of all examples of abuse. Give information on any incident that you believe was abusive.

- made repeated unwanted contact with you
- tracked, controlled, or blocked your movements
- kept you from getting food or basic needs
- isolated you from friends, family, or other support
- made threats based on actual or suspected immigration status
- made you do something by force, threat, or intimidation
- stopped you from accessing or earning money
- tried to control/interfere with your contraception, birth control, pregnancy, or access to health information
- harassed you
- hit, kicked, pushed, or bit you
- injured you or tried to
- threatened to hurt or kill you
- sexually abused you
- abused a pet or animal
- destroyed your property
- · choked or strangled you
- abused your children

M	ost recent abuse
a.	Date of abuse (give an estimate if you don't know the exact date):
b.	Did anyone else hear or see what happened on this day?
	☐ I don't know ☐ No ☐ Yes (If yes, give names):
c.	Did the person in ② use or threaten to use a gun or other weapon?
	■ No ■ Yes (If yes, describe gun or weapon):
d.	Did the person in (2) cause you any emotional or physical harm?
	No Yes (If yes, describe harm):
e.	Did the police come? I don't know No Yes (If the police gave you a restraining order, list it in 4).
f.	Give more details about how the person in (2) was abusive on this day. Details can include what was said, done, or sent to you (examples: text messages, emails, or pictures), how often something happened, etc.
g.	How often has the person in 2 abused you like this?
	Just this once 2–5 times Weekly Other:
	Give dates or estimates of when it happened, if known:

Has the person in ② abused you in a different way from the If yes, describe below. a. Date of abuse (give an estimate if you don't know the exact date): b. Did anyone else hear or see what happened on this day? I don't know No Yes (If yes, give names): c. Did the person in ② use or threaten to use a gun or other weapon No Yes (If yes, describe gun or weapon): d. Did the person in ② cause you any emotional or physical harm? No Yes (If yes, describe harm): e. Did the police come? I don't know No Yes (If the police or sent to you (examples: text messages, emails, or pictures)	?
 b. Did anyone else hear or see what happened on this day? I don't know No Yes (If yes, give names): c. Did the person in 2 use or threaten to use a gun or other weapon No Yes (If yes, describe gun or weapon): d. Did the person in 2 cause you any emotional or physical harm? No Yes (If yes, describe harm): e. Did the police come? I don't know No Yes (If the poff. Give more details about how the person in 2 was abusive on this 	?
□ I don't know □ No □ Yes (If yes, give names): □ C. Did the person in ② use or threaten to use a gun or other weapon □ No □ Yes (If yes, describe gun or weapon): □ Old the person in ② cause you any emotional or physical harm? □ No □ Yes (If yes, describe harm): □ No □ Yes (If yes, describe harm): □ Old the police come? □ I don't know □ No □ Yes (If the police come) □ I don't know □ No □ Yes (If t	?
 c. Did the person in ② use or threaten to use a gun or other weapon. No Yes (If yes, describe gun or weapon): d. Did the person in ② cause you any emotional or physical harm? No Yes (If yes, describe harm): e. Did the police come? I don't know No Yes (If the post. f. Give more details about how the person in ② was abusive on this 	?
 No ☐ Yes (If yes, describe gun or weapon):	
 d. Did the person in ② cause you any emotional or physical harm? No ☐ Yes (If yes, describe harm): e. Did the police come? ☐ I don't know ☐ No ☐ Yes (If the poff. Give more details about how the person in ② was abusive on this 	
e. Did the police come? I don't know No Yes (If the po	
e. Did the police come? I don't know No Yes (If the po	
f. Give more details about how the person in (2) was abusive on this	
f. Give more details about how the person in (2) was abusive on this	
f. Give more details about how the person in (2) was abusive on this	lice gave you a restraining order, list it in (4) .
	day. Details can include what was said,
-	
g. How often has the person in (2) abused you like this?	
☐ Just this once ☐ 2–5 times ☐ Weekly ☐ Other:	
Give dates or estimates of when it happened, if known:	

		Case Number:
	there other abuse by the person in ② that you want the yes, describe below.	judge to know about?
a.	Date of abuse (give an estimate if you don't know the exact date):	
b.	Did anyone else hear or see what happened on this day?	
	☐ I don't know ☐ No ☐ Yes (If yes, give names):	
c.	Did the person in (2) use or threaten to use a gun or other weapon?	
	☐ No ☐ Yes (If yes, describe gun or weapon):	
d.	Did the person in (2) cause you any emotional or physical harm?	
	☐ No ☐ Yes (If yes, describe harm):	
e. f.	Did the police come? I don't know No Yes (If the police Give more details about how the person in 2 was abusive on this day done, or sent to you (examples: text messages, emails, or pictures), however, and the police of the police	. Details can include what was said,
g.	How often has the person in ② abused you like this? ☐ Just this once ☐ 2–5 times ☐ Weekly ☐ Other: Give dates or estimates of when it happened, if known:	
	Check this box if you need more space to describe the abuse. You <i>Abuse</i> , and turn it in with this form. You can also use a separate sheet the top, and turn it in with this form.	

				Case Number:	:	
$\overline{}$	Other Protected People					
	Do you want the restraining order to protect your chi	ldren, fami	ly, or som	eone you live v	vith?	
	a. No	,	J ,	,		
	b. Yes (If yes, complete the section below):					
	(1) Full name	Age	Relati	onship to you	Lives	with you?
	(1) <u>Fun name</u>	<u>rige</u>		onship to you		
		1 11		C		
	Check this box if you need to list more peop Protected People" at the top. Turn it in with		eparate pie	ece of paper and	d write "DV-100), Other
	(2) Why do these people need protection?					
	(2) Why do these people need protection:					
	Does Person in (2) Have Firearms (Guns)	Firearm	Darte /	or Ammuniti	ion?	
	9					
	(A firearm includes a handgun, rifle, shotgun, and as item that may be used as or easily turned into a recei					
	and clips.)				,	<i>C</i> ,
	a. I don't know					
	b. No					
	c. Yes (If you have information, complete the se	ection belo	w.)			
	Describe Firearms (Guns), Firearm Parts, or A	mmunition	Numb	er or Amount	Location, if l	<u>known</u>
	(1)		<u></u>			
	(2)					
	(3)					
	(4)					
	(5)					
	(6)					
	. ,					
	This is not	t a Court	Order.			

			Case Number:
	Choose	the Orders That You \	Want a Judge to Make
			ge to make now. Every situation is different.
Check	k all the orders that you want	a judge to make (order).	
(10) <u></u>	Order to Not Abuse		
I	ask the judge to order the pe	rson in (2) to not do the fol	lowing things to me or anyone listed in (8):
pr ar in	coperty, keep under surveillance anoy by phone or other electron	e, impersonate (on the internation means (including repeated), hit, follow, stalk, molest, destroy personal et, electronically, or otherwise), block movements, dly contact), or disturb the peace. (For more DV-500-INFO, Can A Domestic Violence
(11) <u></u>	No-Contact Order		
\bigcirc –	ask the judge to order the person	n in (2) to not contact me or	anyone listed in (8).
	3 C		
(12) □] Stay-Away Order		
a.	I ask the judge to order the p	erson in 2) to stay away fro	om:
	(Check all that apply)		
	■Me.	■ My vehicle.	■ My children's school or childcare.
	■ My home.	■ My school.	Other (please explain):
	☐ My job or workplace.	Each person in 8 .	
b.	How far do you want the per	son to stay away from all the	e places you checked above?
		Other (give distance in ya	
	_		
c.	Do you and the person in 2	_	each other?
	No Yes (If yes, o		
			can ask that the person in 2 move out in (13).)
		e same building, but not in th	ne same nome
		e same neighborhood	
	Uther (ple	ase explain):	
d	Do you and the person in (2)	have the same workplace or	go to the same school?

Yes (*If yes, check all that apply*):

Other (please explain):

■No

Work together at (name of company):

Go to the same school (name of school):

	Case Number:
13 Order to Move Out	
a. I ask the judge to order the person in ② t (Give address):	o move out of the home, located at:
b. I have a right to live at this address because (Check all that apply)	se:
☐ I own the home.	☐ I have lived at this address for years, months.
■ My name is on the lease.	☐ I pay for some or all the rent or mortgage.
☐ I live at this address with my child(ren	n). Other (please explain):
15 Child Custody and Visitation	
	rson in 2) and want the judge to make or change a child custody or 05, Request for Child Custody and Visitation Orders, and attach it
Orders that you can request on form DV-105 i	nclude:
Child custody	 No visits with your children
• Stop person in 2 from accessing your	• Supervised (monitored) visits with your children
child's school or medical information	• Unsupervised (unmonitored) visits with your children

			Case Number	:
16	Protect Animals			
 a.	(You may ask the court to protect your	animals, your children	's animals, or the perso	on in (2)'s animals.)
		Type of animal	Breed (if known)	Color
	(1)	• •	, 2	
	(2)			
	(3)			
	(4)			
b.	I ask the judge to protect the animals li	sted above by ordering	the person in 2 to:	
	(Check all that apply)			
	(1) Stay away from the animals by	at least: 100 yards (300 feet) Other (number of yards):
	(2) Not take, sell, hide, molest, atta animals.	ack, strike, threaten, har	m, get rid of, transfer,	or borrow against the
	(3) Give me sole possession, care,	and control of the anim	als because (check all	that apply):
	Person in (2) abuses the ani		·	eppty).
	☐ I purchased these animals.			
	Combinal of Discussion			
17	Control of Property		1 (1 6 (1)	
a.	I ask the judge to give only me tempor	ary use, possession, and	control of the propert	ty listed here (describe):
b.	Explain why you want control of the p	roperty you listed:		
18 🗖	Health and Other Insurance			
I as	sk the judge to order the person in 2 to	not make any changes	to any insurance or oth	ner coverage for me, the
	son in (2), or our children, including no ange the beneficiaries for the insurance.	t being allowed to cance	el, cash, borrow agains	st, transfer, dispose of, or
19 🗖	Record Communications			
	k the judge to allow me to record calls on munications violate this restraining ord		person in (2) makes to 1	me, when those calls or
	T .	is is not a Court O	rdor	
		is is not a Court O	raer.	

		Ca	ase Number:
☐ Property Restr	aint (only if you are mar	ried or a registered domestic	c partner with the person in (2) .)
I ask the judge to order or property, except in the	the person in 2 not to be ne usual course of business	orrow against, sell, hide, or g	get rid of or destroy any possessionalso ask the judge to order the pers
Extend My Dea	dline to Give Notice	to Person in (2)	
		s to give notice, or to "serve ele to give you a few extra da	" the person in ② of your request.
I ask the judge to give 1	me more time to serve the	person in 2 because (expla	in why you need more time):
_ `	s) Owed for Property	-	
/IC	in (2) to pay any debts ov y a portion. Some example	ved for property, list them ar es include rent, mortgage, ca	nd explain why. The amount can bar payment, etc.)
for the entire bill or onl	• 1		
for the entire bill or onl	der the person in 2 to ma	ake these payments while the	e restraining order is in effect:
for the entire bill or onl a. I ask the judge to or	_		e restraining order is in effect: Due date:
for the entire bill or onl a. I ask the judge to or (1) Pay to:	For:	Amount: \$	_
for the entire bill or onl a. I ask the judge to or (1) Pay to: (2) Pay to: (3) Pay to:	For:For:	Amount: \$ Amount: \$ Amount: \$	Due date:
for the entire bill or onla. I ask the judge to or (1) Pay to: (2) Pay to: (3) Pay to: Explain why you war b. Special decision (fi (If you did not agree debts was made with	For:For: For: to the person in ② to pay to pay to the judge if you to the debt or debts listed	Amount: \$ Amoun	Due date: Due date: Due date:
for the entire bill or onla. I ask the judge to or (1) Pay to: (2) Pay to: (3) Pay to: Explain why you war b. Special decision (fi (If you did not agree debts was made with defend against the did	For:For: For: to the person in ② to pay to pay to the judge if you to the debt or debts listed thout your permission and it	Amount: \$ Amount	Due date:
for the entire bill or onla. I ask the judge to or (1) Pay to:	For: For: For: For: For: Tor: Tor:	Amount: \$ Amount	Due date:
b. Special decision (fi (If you did not agree debts was made with defend against the d	For: For: For: For: That the person in (2) to pay	Amount: \$ Amount	Due date: Due date:
b. Special decision (fi (If you did not agree debts was made with defend against the d	For: For: For: For: For: The the person in (2) to pay to the person in (2) to pay to to the debt or debts listed about your permission and rebt if you are sued in anotalge to make this special de (If yes, answer the question of the debts listed above)	Amount: \$Amount: \$Amoun	Due date: Due date:
for the entire bill or onla. I ask the judge to or (1) Pay to:	For: For: For: For: For: Tor: Tor: Tor: Tor: Tor: Tor: Tor: T	Amount: \$Amount: \$Amoun	Due date:
for the entire bill or onla. I ask the judge to or (1) Pay to:	For: For: For: For: That the person in (2) to pay to pay to the debt or debts listed about you are sued in anotalge to make this special de (If yes, answer the question of the debts listed above 1) [In the person in (2) to pay to p	Amount: \$ Amoun	Due date:

Case Number:	

Orders That You Want a Judge to Make at Your Court Date

Below is a list of orders that a judge cannot make right away but can make at your court date in a few weeks. The person in 2 must be notified of your court date before the judge can consider making any of the orders listed below. Check all the orders that you want the judge to make at your court date.

Pay to:			se amounts to your court date.
Pay to:			
24 Child Support (this o	only applies if you have a m	inor child with the pers	on in 2)
(Check all that apply)			
a.	support order and I want or	ne.	
b.	t order and I want it change	ed (attach a copy if you	have one).
c. I now receive or have	e applied for TANF, Welfar	e, or CalWORKS.	
25 D Spousal Support (ta	his only applies if you are n	narried or a registered o	domestic partner with person in (2)
I ask the judge to order the po	erson in 2 to give me finar	ncial assistance.	
<u> </u>			
Lawyer's Fees and			
. 0.	•		you ask for fees and costs and the
court grants your restraining	order, the court must award	you fees and costs if the	e respondent can afford to pay.)
27	n Program		
I ask the judge to order the po (The goal of this program is to roles. If ordered, the person is	o stop abuse. There are wee	ekly classes on accounta	ability, abuse effects, and gender
28 Transfer of Wireles	s Phone Account		
	his means you will be finar	ncially responsible for t	judge to transfer your number or hese accounts. If you want to have
I ask the judge to order the w phone numbers listed below			onsibility and rights to the wireless person in ②:
a. My number N	umber of child in my care	(including area code)	;
b. My number N	umber of child in my care	(including area code)	:

Automatic Orders if the Judg	e Grants Restraining Order
No Firearms (Guns), Firearm Parts, or Amm	unition
If the judge grants you a restraining order, the person in firearm parts, or ammunition that they have or control. I firearms (guns), firearm parts, and ammunition.	2 must turn in, sell, or store any firearms (guns), The person in 2 would also be prohibited from buying
30 Cannot Look for Protected People	
If the judge grants you a restraining order, the person in of any person protected by the restraining order, unless	(2) will not be allowed to look for the address or location the court finds good cause not to make this order.
31 Additional pages	
If you used additional paper or forms, enter the number	of extra pages attached to this form:
32 Your signature	
I declare under penalty of perjury under the laws of the correct.	State of California that the information above is true and
Date:	
	•
Type or print your name	Sign your name
33 Your lawyer's signature (if you have one)	
Date:	
)
Lawyer's name	Lawyer's signature
Your Next Steps	

Case Number:

- 1 You must complete at least three additional forms:
 - Form DV-110, Temporary Restraining Order (only items 1, 2 and 3)
 - Form DV-109, *Notice of Court Hearing (only items 1 and 2)*
 - Form CLETS-001, Confidential CLETS Information
 - If you are asking for child custody and visitation orders, you must complete form DV-105, Request for Child Custody and Visitation Orders, and form DV-140, Child Custody and Visitation Order.
- Turn in your completed forms to the court. Find out when your forms will be ready for you.
- Once you get your forms back from the court, have someone "serve" a copy of all forms on the person in (2). The sheriff or marshal can do this for free. See form SER-001, Request for Sheriff to Serve Court Papers. Learn more about service at https://selfhelp.courts.ca.gov/sheriff-serves-your-request-restraining-order.
- If you are asking for child support or spousal support you must also complete form FL-150, *Income and Expense* Declaration. If you are only asking for child support, you may be eligible to fill out a simpler form, FL-155. Read form DV-570 to see if you are eligible. Turn in your completed form to the court before your court date. You must also have someone mail or personally deliver a copy to the person in(2).

DV-109 Notice of Court Hearing	Clerk stamps date here when form is filed.
Instruction: The person asking for a restraining order must complete items items 1 and 2. The court will complete the rest of this form.	
Person Asking for Protection	
Name:	_
2 Person to Be Restrained	Fill in court name and street address: Superior Court of California, County of
Name:	_
3 Notice of Hearing	Court fills in case number when form is filed.
A court hearing is scheduled on the request for restraining orders against the person in 2:	Case Number:
	address of court if different from above:
Date: Time:	
You may attend your court date remotely, such as by phone or videocon court's website for the county listed above. To find the court's website, g	
To the person in (2):	
• If you attend the hearing (in person, by phone, or by videoconference against you, the order will be effective immediately, and you could be	
• If you do not attend the hearing, the judge may still grant the restraini	ng order that could last up to five years.
After you receive a copy of the order, you could be arrested if you vio	plate the order.
4 Temporary Restraining Orders (Any orders granted are a	ttached on form DV-110.)
a. Temporary Restraining Orders (any order requested under Family Co	ode section 6320): (Check one):
(1) All granted until the court hearing.	
(2) All denied until the court hearing. (Reasons for denial are gi	ven below in b.)
(3) Partly granted and partly denied until the court hearing. (Rec	asons for denial are given below in b.)

		Case Number:
4 b.	Reasons for denial of some or all of the orders requested on form I	DV-100.
	(1) The facts given in the request (form DV-100) do not show reason (Family Code sections 6300, 6320, and 6320.5.)	
	(2) The facts given in the request do not give enough detail about the including what happened, the dates, who did what to whom, or	
	(3) Other reasons for denial:	
(5) C	Confidential Information Regarding Minor	
a	A Request to Keep Minor's Information Confidential (form DV-16 DV-165, Order on Request to Keep Minor's Information Confidential	
b	If the request was granted, the information described on the order CONFIDENTIAL. The disclosure or misuse of the information is pup to \$1,000 or other court penalties.	
6 S	Service of Documents by the Person in ①	
p	t least five days before the hearing, someone age 18 rotected—must personally give (serve) a court file-stamped copy of this relearing) to the person in 2 along with a copy of all the forms indicated by	form (DV-109, Notice of Court
a	DV-100, Request for Domestic Violence Restraining Order (file-stampe	ed)
b	DV-110, Temporary Restraining Order (file-stamped) if granted	
c.	. DV-120, Response to Request for Domestic Violence Restraining Order	(blank form)
d	. DV-120-INFO, How Can I Respond to a Request for Domestic Violence	Restraining Order?
e.	DV-170, Notice of Order Protecting Information of Minor, and DV Information Confidential (file-stamped), if granted	-165, Order on Request to Keep Minor's
f.	Other (specify):	
J	udge's Signature	
D	Pate:	
_	Judicial Office	er

To the Person in 1:

- At the hearing: The judge will decide if a restraining order is needed to keep you or your children safe. If the judge grants you a restraining order at the hearing, it can last up to five years. You must attend the hearing if you want the judge to make any of the orders you requested on form DV-100. Bring any evidence or witnesses you have. For more information, read form DV-520-INFO, Get Ready for Your Restraining Order Court Hearing.
- Option to cancel hearing: If item (4) a(2) or (4) a(3) is checked, you have the option of canceling the hearing. If you cancel the hearing, your request for restraining order will not move forward. Any temporary orders made will expire on the day of the hearing. If you want to cancel the hearing, use form DV-112, Waiver of Hearing on Denied Request for Temporary Restraining Order.
- **Before the hearing:** You must have someone personally serve (give) the person in (2) a copy of all the papers listed in (6) by the deadline listed in (6). For more information, read form DV-200-INFO, What Is "Proof of Personal Service"? You may ask to reschedule the hearing if you are unable to serve the person in (2) and need more time to serve the documents, or for other good reasons. Read <u>form DV-115-INFO</u>, How to Ask for a New Hearing Date.

To the Person in 2:

- **Respond in writing** (optional): You can respond in writing by completing form DV-120, *Response to Request for Domestic Violence Restraining Order*. For more information, read **form DV-120-INFO**, *How Can I Respond to a Request for Domestic Violence Restraining Order*?
- At the hearing: Whether or not you respond in writing, attend the hearing if you want the judge to hear from you before making an order. At the hearing, tell the judge why you agree or disagree with the orders requested. Bring any evidence or witnesses you have. Read form DV-520-INFO, Get Ready for Your Restraining Order Court Hearing.
- If you are unable to attend your court hearing or need more time to prepare your case, you may ask the judge to reschedule your court date. Read form DV-115-INFO, *How to Ask for a New Hearing Date*.

Request for Accommodations

Assistive listening systems, computer-assisted real-time captioning, or sign language interpreter services are available if you ask at least five days before the hearing. Contact the clerk's office or go to www.courts.ca.gov/forms for Disability Accommodation Request (form MC-410). (Civil Code section 54.8.)

(Clerk will fill out this part.)

Clerk's Certificate [seal]		—Clerk's Certificate—	
[22]	I certify that thi in the court.	s <i>Notice of Court Hearing</i> is a true and	correct copy of the original on file
	Data	Clark by	Danuty

DV-110 Temporary Restraining Order	Clerk stamps date here when form is filed.
☐ Original Order ☐ Amended Ord	ler
Instruction: The person asking for a restraining order must complete 1, 2, and 3 only. The court will complete the rest of this form.	
1 Protected Person (name):	
2 Restrained Person	
*Full Name:	
*Gender: M M F Nonbinary *Race:	[[Superior Court of Camornia, County of
Height: Weight: Hair Color: Eye Color:	
Relationship to person in 1:	
Address of restrained person:	
City: State: Zip:	Case Number:
(Include information from form DV-100, item 9) (Information that has a star (*) next to it is required to add this into a California police database. Give all the information you kno	
3 Other Protected People In addition to the person named in 1, the people listed below ar	re protected by the orders listed in 8 through 11).
Full name Relation	Aship to person in 1 Age
Check here if you need to list more people. List them on a see Protected People" at the top, and attach it to this form. (The court will complete the rest of the court will complete the court will complete the rest of the court will complete the court will complete the court will be considered by the cou	
4 Your Hearing Date (Court Date)	
This order expires at the end of the hearing lis	sted below
Hearing Date:	
This order must be enforced throughout the	

Temporary Restraining Order (CLETS-TRO) (Domestic Violence Prevention)

		Case Nu	mber:
		<u> </u>	
The judge has granted temporary or charged with a crime, go to jail or pr	_	20. If you do not obey th	
5 No Firearms (Guns), Firea a. You cannot own, possess, have prohibited item listed below in	e, buy or try to buy, rec		any other way get any
b. Prohibited items are (1) Firearms (guns);	ceivers, frames, and an	y item that may be used as	or easily turned into a receiver or
c. Within 24 hours of receiving the enforcement, any prohibited its	ems you have in your i	mmediate possession or con	ntrol.
 d. If law enforcement asks you for e. Within 48 hours of receiving the have been turned in, sold, or stop and Ammunition.) If law receipt to that law enforcement 	his order, you must file fored. (You may use for v enforcement served y	e a receipt with the court that rm DV-800/JV-270, Receip	at proves all prohibited items of for Firearms, Firearm
6 Restrained Person Has The court finds that you have the		rems:	
		_	(date): (date):
b. Ammunition Description (1)(2)			Proof of compliance received by the court — (date):

(3) ______ (date): ______ (date): ______

Rev. January 1, 2024

			Case Number:	
In addition that you had including	n to the hearing listed of have properly turned in, any items listed in 6 .	n form DV-109, item 3 sold, or stored all prohib If you do not attend the	Firearm Parts, and Ammunition Complian, you must attend the court hearing listed below to probited items (described in (5)b) you still have or own, court hearing listed below, a judge may find that you ement and a prosecuting attorney of the violation.	
A	Date:	Dent :	Name and address of court, if different than coaddress listed on page 1	ourt
_	<u> </u>	1001111		
You mus If chec	eked, this order was not	look for any person prote granted because the jud	ected by this order, including their addresses or location dge found good cause not to make the order. The description is a second contact the description of the description is a second contact the description	ons.
You mus	t not do the following t	things to the person in	1) and any person listed in (3):	
proper	ty, keep under surveilla	ince, impersonate (on the	herwise), hit, follow, stalk, molest, destroy personal e internet, electronically, or otherwise), block moveme repeatedly contact), or disturb the peace.	ents,
indire	ctly, such as through sor	*	al or emotional calm. This can be done directly or to be done in any way, such as by phone, over text, or l.	
• "Coerd	cive control" means a nu	umber of acts that unreas	sonably limit the free will and individual rights of any	

contraception, birth control, pregnancy, or access to health information.

person protected by this restraining order. Examples include isolating them from friends, relatives, or other support; keeping them from food or basic needs; controlling or keeping track of them, including their

movements, contacts, actions, money, or access to services; and making them do something by force, threat, or intimidation, including threats based on actual or suspected immigration status. Coercive control includes reproductive coercion meaning controlling someone's reproductive choices, such as using force, threat, or intimidation to pressure someone to be or not be pregnant, and to control or interfere with someone's

	Case Number:
0 No-Contact Order Not requested Denied unti	If the hearing
a. You must not contact the person in 1 the person in directly or indirectly, by any means, including by telephone,	
 b. Exception to 10a: (1) You may have brief and peaceful contact with the peaceful contact with the peaceful contact with for court-ordered visits. (2) You may have contact with your children only during the contact with the peaceful contact with the peaceful	
(3) Other (explain):	
c. Peaceful written contact through a lawyer or process server to a court case is allowed and does not violate this order.	or another person for service of legal papers related
a. You must stay at least (specify):	ay from (check all that apply): ol of person in 1. ons in 3. dren's school or child care. or (explain):
 b. Exception to 11a: The stay-away orders do not apply: (1) For you to exchange your children for court-ordered (2) For you to visit with your children for court-ordered (3) Other (explain): 	contact or visits.
2 Order to Move Out Not requested Denied un	til the hearing Granted as follows:
You must take only personal clothing and belongings needed ur (address):	<u> </u>
3 Other Orders Not requested Denied until the	hearing Granted as follows:

		Case Number	er:
Granted on the attached form DV-1	40, Child Custody and V	isitation Order, and	ing Granted as follows
a. You must stay at least b. You must not take, sell, hide animals. c. The person in 1 is given the	yards away from , molest, attack, strike, th	nreaten, harm, get rid of, tra	ansfer, or borrow against the
Name (or other way to ID animal)	-	Breed (if known)	Color
Control of Property Not Until the hearing, only the person in		d until the hearing	
Health and Other Insurance The person in	s ordered not to cash, bor coverage held for the b	errow against, cancel, trans	fer, dispose of, or change
whom support may be ordered, or b			

The person _ in ① _ in ② must not transfer, borrow against, sell, hide, or get rid of or destroy any proper including animals, except in the usual course of business or for necessities of life. In addition, each person must not contact the person in ①. To notify the person in ① of new or big expenses, have a server mail or personally give the information to the person in ① or contact their lawyer, if they have one.) Pay Debts Owed for Property _ Not requested _ Denied until the hearing _ Granted as The person in ② must make these payments until this order ends: Pay to: _ For: _ Amount: \$ _ Due date: _ Pay to: _ Pay Expenses Caused by Abuse				Case Number:
The person in ② must make these payments until this order ends: Pay to:	The person in in in including animals, except notify the other of any notify the other of any notify the contact the perpersonally give the information.	in 2 must not transport in the usual course of the mew or big expenses and reson in 1. To notify the remation to the person in	of fer, borrow against, sell, hide of business or for necessities of dexplain them to the court. (In the person in 1) of new or big on 1) or contact their lawyer, it	, or get rid of or destroy any property, if life. In addition, each person must if the court granted (8), the person in (2) expenses, have a server mail or if they have one.)
Pay to: For: Amount: \$ Due date: Pay to: Pay to: For: Amount: \$ Due date: Pay to:	_			til the hearing
Pay to: For: Amount: Due date: Due date: Pay to: For: Amount: Due date: Due				Dua date:
Pay to: Amount: \$ Due date:	-			
Orders That May Be Made at the Hearing Date (Court Date) If the person in ① checked any of these orders on form DV-100, a judge could grant them at your court date. • Child Support • Lawyer's Fees and Costs • Batterer Intervention Program • Spousal Support • Pay Expenses Caused by Abuse • Transfer of Wireless Phone Account 2 No Fee to Serve (Notify) Restrained Person The sheriff or marshal will serve this order for free. If you want the sheriff to serve your papers, complete form SER-001, Request for Sheriff to Serve Court Papers. Give SER-001 and a copy of this order to the sheriff. 3 Attached pages (All of the attached pages are part of this order.) a. Number of pages attached to this nine-page form: b. Attachments include forms (check all that apply): DV-140 DV-145 DV-820 Other:				
Attached pages (All of the attached pages are part of this order.) a. Number of pages attached to this nine-page form: b. Attachments include forms (check all that apply): DV-140 DV-145 DV-820 Other:	The sheriff or marshal v	will serve this order for	free. If you want the sheriff to	• • • •
		tached to this nine-pag	e form:	
te:	b. Attachments include	,	11 .	
Ludge on Ludicial Officer	b. Attachments included DV-140	,	11 .	
Juage of Juaiciai Officer	b. Attachments included DV-140 DV-140 DV-140	DV-145 DV-82	11 .	

Rev. January 1, 2024

Case Number:	
Case Mullibel.	

Certificate of Compliance With VAWA

This temporary protective order meets all "full faith and credit" requirements of the Violence Against Women Act, 18 U.S.C. section 2265 (1994) (VAWA), upon notice of the restrained person. This court has jurisdiction over the parties and the subject matter; the restrained person has been or will be afforded notice and a timely opportunity to be heard as provided by the laws of this jurisdiction. This order is valid and entitled to enforcement in each jurisdiction throughout the 50 states of the United States, the District of Columbia, all tribal lands, and all U.S. territories, commonwealths, and possessions and shall be enforced as if it were an order of that jurisdiction.

Warnings and Notices to the Restrained Person in 2

Your Address to Receive Court Orders

If the judge makes a restraining order at the hearing (court date), which has the same orders as in this Temporary Restraining Order, you will get a copy of that order by mail at your last known address, which is written in ② on page 1. If your address was not listed on this form or is incorrect, contact the court. If you did not attend your hearing and want to know if the judge granted a restraining order against you, contact the court.

Child Custody, Visitation, and Support

- Child custody and visitation: If you do not attend your hearing (court date), the judge can make custody and visitation orders for your children without hearing from you.
- Child support: The judge can order child support based on the income of both parents. The judge can also have that support taken directly from a parent's paycheck. Child support can be a lot of money, and usually you have to pay until the child is age 18. File and serve form FL-150, *Income and Expense Declaration*, or form FL-155, *Financial Statement (Simplified)*, if you want the judge to have information about your finances. Otherwise, the court may make support orders without hearing from you.
- **Spousal support:** File and serve **form FL-150**, *Income and Expense Declaration*, so the judge will have information about your finances. Otherwise, the court may make support orders without hearing from you.

Firearms (Guns), Firearm Parts, and Ammunition

Under California law, you cannot have any firearms (guns), certain firearm parts, or ammunition. (Family Code sections 6216 and 6389(a)). Ask the court for information on how to properly turn in, sell, or store these items in your city or county. You can also contact your local police department for instructions.

Case Number:	

Instructions for Law Enforcement

This order is effective when made. It is enforceable by any law enforcement agency that has received the order, is shown a copy of the order, or has verified its existence on the California Law Enforcement Telecommunications System (CLETS). If the law enforcement agency has not received proof of service on the restrained person, and the restrained person was not present at the court hearing, the agency shall advise the restrained person of the terms of the order and then shall enforce it. Violations of this order are subject to criminal penalties.

Duties of Officer Serving This Order

The officer who serves this order on the Restrained Person must do the following:

- Ask if the Restrained Person is in possession of any of the prohibited items listed in (6), or has custody or control of any that they have not already turned in.
- Order the Restrained Person to immediately surrender to you all prohibited items
- Issue a receipt to the Restrained Person for all prohibited items that have been surrendered.
- Complete a proof of personal service and file it with the court. You may use form DV-200 for this purpose. Within one business day of service, submit the proof of service directly into the California Restraining and Protective Order System (CARPOS), including the serving officer's name and law enforcement agency.

Arrest Required if Order Is Violated

If an officer has probable cause to believe that the restrained person had notice of the order and has disobeyed the order, the officer must arrest the restrained person. (Penal Code sections 836(c)(1), 13701(b).) A violation of the order may be a violation of Penal Code section 166 or 273.6.

If the Protected Person Contacts the Restrained Person

Even if the protected person invites or consents to contact with the restrained person, the orders remain in effect and must be enforced. The protected person cannot be arrested for inviting or consenting to contact with the restrained person. The orders can be changed only by another court order. (Penal Code section 13710(b).)

Child Custody and Visitation

Child custody and visitation orders are listed on form DV-140 or another attached form. If the judge made these orders, look at items 10 and 11 of this order to see if the judge granted an exception for brief and peaceful contact with the person in 1 as needed to follow court-ordered visits. Contact by the person in 2 that is **not** brief and peaceful is a violation of this order. **Forms DV-100 and DV-105 are not orders. Do not enforce them.**

- [Case Number:
- 1	Case Number.
- 1	
- 1	
- 1	

Conflicting Orders-Priorities for Enforcement

If more than one restraining order has been issued protecting the protected person from the restrained person, the orders must be enforced in the following priority (see Penal Code section 136.2 and Family Code sections 6383(h)(2), 6405(b)):

- 1. **Emergency Protective Order (EPO):** If one of the orders is an *Emergency Protective Order* (form EPO-001), provisions (e.g., stay away order) that are more restrictive than in the other restraining/protective orders must be enforced. Provisions of another order that do not conflict with the EPO must be enforced.
- 2. **No-Contact Order:** If a restraining/protective order includes a no-contact order, the no-contact order must be enforced. Item (10) is an example of a no-contact order.
- 3. Criminal Protective Order (CPO): If none of the orders include an EPO or a no-contact order, the most recent CPO must be enforced. (Family Code sections 6383(h)(2) and 6405(b).) Additionally, a CPO issued in a criminal case involving charges of domestic violence, Penal Code sections 261, 261.5, or former 262, or charges requiring sex offender registration must be enforced over any civil court order. (Penal Code section 136.2(e)(2).) All provisions in the civil court order that do not conflict with the CPO must be enforced.
- 4. Civil Restraining Orders: If there is more than one civil restraining order (e.g., domestic violence, juvenile, elder abuse, civil harassment), then the order that was issued last must be enforced. Provisions that do not conflict with the most recent civil restraining order must be enforced.

(The clerk will fill out this part.)

Clerk's	Certificate
[seal]	

—Clerk's Certificate—

I certify that this *Temporary Restraining Order* is a true and correct copy of the original on file in the court.

Date: Clerk, by	, Deput
-----------------	---------

CLETS-001

Confidential Information for Law Enforcement

uired in your case. If the judge give on this form will be ente	ered into a database (called CL	nt forms nformation LETS) to help	To Court Clerk: Do not file this form The information on this form must entered into the protective order registry in CLETS.
enforcement enforce the order. If information changes later, you may applete this form again and turn it in to the court. rmation that has a star (*) next to it is required. All other information lpful.		Court fills in case number when form is received Case Number:	
ipiui.			Date received by court:
Person You Want a Re	straining Order Agains	t	·
Other names used:			
Marks, scars, or tattoos:	D ' 1' /	1 1	SSN:
Vehicle type:	Driver's license (n. Model:	umber and state Vear): Plate number:
			Trace number.
☐ No ☐ I don't know	earms (guns), firearm parts, or on you have below, like the type		ocation of the firearm, if known.)
No I don't know Yes (Give any information		oe, amount, or lo	
No I don't know Yes (Give any information *Your Name:	on you have below, like the typ	oe, amount, or le	
No I don't know Yes (Give any information *Your Name:	on you have below, like the typ	oe, amount, or le	
No I don't know Yes (Give any information *Your Name: (Skip 3) and 4 Your information	on you have below, like the typ	oe, amount, or le	ing order (form GV-100).)
No I don't know Yes (Give any information *Your Name: (Skip 3 and 4 Your information *Age: Date of Birth (notes)	on you have below, like the typ if you are asking for a gun ven nonth, day, year):	pe, amount, or le	ing order (form GV-100).) er:
No I don't know Yes (Give any information *Your Name: (Skip 3) and 4 Your information *Age: Date of Birth (Rece:)	on you have below, like the typ) if you are asking for a gun vi nonth, day, year):	oe, amount, or le	ing order (form GV-100).) er:
No I don't know Yes (Give any information *Your Name: (Skip 3) and 4 Your information *Age: Date of Birth (Rece:)	on you have below, like the typ if you are asking for a gun ven nonth, day, year):	oe, amount, or le	ing order (form GV-100).) er:
No I don't know Yes (Give any information *Your Name: (Skip 3) and 4 Your information *Age: Date of Birth (Race:	on you have below, like the type of the like like the like the like like like like like like like lik	oe, amount, or le	ing order (form GV-100).) er: M F X (nonbinary)
*Your Name: (Skip 3 and 4 Your information *Age: Date of Birth (name) Race: Do you speak English? Other People You Wan	on you have below, like the type of the like like like like like like like lik	iolence restraina *Gend	ing order (form GV-100).) er:
*Your Name: (Skip 3) and 4 Your information *Age: Date of Birth (name: Do you speak English? Other People You Want *Name:	on you have below, like the type if you are asking for a gun ver month, day, year): Yes No (list language): at Protected *Gender:	oe, amount, or le	er: M F X (nonbinary) elephone: Date of Birth:
*Your Name: (Skip 3 and 4 Your information *Age: Date of Birth (name: Do you speak English? Other People You Want *Name: *Name:	on you have below, like the type if you are asking for a gun ver nonth, day, year): Yes No (list language): tt Protected *Gender: *Gender:	iolence restraina *Gend To Race: Race:	ing order (form GV-100).)
No I don't know Yes (Give any information *Your Name: (Skip 3 and 4 Your information *Age: Date of Birth (name: Do you speak English? Other People You Want *Name: *Name: *Name:	on you have below, like the type if you are asking for a gun ver nonth, day, year): Yes No (list language): t Protected *Gender: *Gender: *Gender:	e, amount, or le	er: M F X (nonbinar elephone:Date of Birth:Date of Birth:

This is not a Court Order—Do not place in court file.

DV-101 Description of Abuse

	s form is attached to DV-100, Request for Domestic Violence Restraining Order.
	me of person asking for protection:
Nar	ne of person you want protection from:
Des	cribe abuse to you or your children.
a.	Date of abuse:
b.	Who was there?
c.	Describe how the person in 2 abused you or your children:
d.	Describe any use or threatened use of guns or other weapons:
e.	Describe any injuries:
f.	Did the police or other law enforcement come? \begin{align*} No \begin{align*} \Pi \end{align*} Yes

Case Number:

4)	Des	Describe abuse to you or your children.			
	Ha	Has the person in (2) abused you (or your children) other times?			
	a.	Date of abuse:			
	b.	Who was there?			
	c.	Describe how the person in (2) abused you or your children:			
	d.	Describe any use or threatened use of guns or other weapons:			
	e.	Describe any injuries:			
		Did the police or other law enforcement come? No Yes If yes, did they give you or the person in 2 an Emergency Protective Order? Yes No I don't in the Emergency Protective Order protects You The person in 2 Attack a serve of the Emergency Protective Order if you have one			
D		Attach a copy of the Emergency Protective Order if you have one. cribe abuse to you or your children.			
_					

DV-105 Request for Child Custody and Visitation Orders

Case Number:	

Visitation Ord	iers			
This form is attached to form DV-100. (Us	se this form to request orders for children	you have with t	he person in	1(2).)
1) Your Information				
Name:				
	Legal Guardian Other (describe)	:		
Person You Want Protection	From			
Name:				
	Legal Guardian Other (describe)	:		
3 Children Under 18 Years Old	(list from oldest to youngest)			
	Date of			
	Date of			
	Date of			
	Date of ace. Write "DV-105, Children" at the top			
A City and State Where Childre	an Lived			
City and State Where Childre	en Lived			
_	lived together for the last five years?			
Yes (Complete section 4b.)				
No (If no, do not complete the	he section below. Instead, use form DV-103	5(A)).		
b. List where the child or children l	have lived for the last five years. Start with	n their current l	ocation.	
	<u>Chil</u>	dren lived wit	<u>h (check all</u>	that apply)
Dates (month/year)	City, State, and Tribal Land	<u>Me</u> P	<u>erson in</u> (2	Other*
From: To present				
•	Check here if you want to keep yo current location private. List the s	our tate only.		
From: Until:				
				ā
From: Until:				
From: Until:				
Other* (relationship to child):				
- continuity to cities.				



	Case Number:
5 History of Court Cases Involving Your Children	
a. Do you know about any other case involving any child listed in ③? No Yes (If yes, complete section below.) (Check all that apply. List where it was filed (city, state, or tribe), year i Custody Divorce Juvenile Court (child welfare, juvenile justice) Guardianship	
CriminalOther (example: child support case)	
 b. Is there a current order for custody or visitation in effect? No Yes (Complete the section below.) What did the judge order? (Examples: who has custody of the children below) 	ren and what is the visitation schedule)
(Attach a copy of the order, if you have one.)	
Why do you want to change the order?	
c. If there is another parent or legal guardian besides you and the person in Name: Parent	

	Case Number:
Orders a Judge Can Make to Protect Your Children	
To ask for orders to protect your children, answer the questions below.	
6 Do you want to limit where the person in 2 can travel wit	h your children?
☐ No☐ Yes (Complete the section below):	
I ask the judge to order that the person in 2 must have written permistake the children outside:	ssion from me, or a court order, to
The county of (list):	
California Other places (list):	
 Do you want the person in 2 to have access to the child Yes No (Complete the section below): a. I ask the judge to order that the person in 2 not access or have at All the children listed in 3. Only the children listed here (names): 	
 b. For the following records or information (check all that apply): Medical, dental, and mental health School and daycare Extracurricular activity, including summer camps and sports to 	eams
Other (describe): (If the judge makes this order, providers will not be able to release the person in ②.)	ne protected information to the
 Do you believe the person in 2 might abduct (kidnap) you No Yes (To ask for orders to help prevent abduction, you must complete for Prevent Child Abduction, and attach it to this form.) 	

Child Custody	
 You can ask a judge to make custody orders for your children. and physical custody. Legal custody means the person that makes decisions abou Physical custody means the person that the child regularly 	t the child's health, education, and welfare. lives with.
For both types of custody, parents can share custody (joint) or	one parent can have full custody (sole).
9 Do you want the judge to make child custody No Yes (Complete the section):	orders?
Legal Custody (check one):	Physical Custody (check one):
Sole to me	Sole to me
Sole to person in 2	Sole to person in 2
Jointly (shared) by me and person in 2 .	\square Jointly (shared) by me and person in 2 .
\square Other (describe):	Other (describe):
Visitation (Parenting Time) with Children	
You can ask a judge to make decisions about when your child a parenting time or visitation. It means the schedule and exact time does not get custody, that parent can have parenting time with child's best interest. Answer the questions below to tell the judgerson in 2. Any orders the judge makes are temporary for neweeks away). On your court date, the judge can change or external parents of the parents of th	the child if a judge believes it is safe and in the lige what parenting time you want right now for low. They last until the court date (about three
10 Do you want the person in (2) to have visits	
No, I ask the judge to order that person in (2) have no Yes (Go to (11).)	visits. (Stop here. You have finished completing this form
11) Do you want visits with the children to be sup	pervised (monitored) by a third-party?
(To learn about supervised visitations, go to: https://selfhe	lp.courts.ca.gov/guide-supervised-visitation.)

			Case Number:
tails of Supe	ervised (Monitored) Vi	isits	
omplete a and b):		
-	ant to supervise the visits?		
			n):
Profession	al fees paid by: Me	% Person in 2	% Other:
How often and (Check one):	how long should the visits	be?:	
Twice a we		each	
Check here	e if you want to use the char	rt listed below for a schedule.	——————————
	Supervised Visits and times the person in (2)) should visit with the childre	n.)
	Time	Person to bring child	ren to Location of drop-off/pick-up
	Chart	and from visit	
Monday	Start: End, if applies:		
Tuesday	Start: End, if applies:		
Wednesday	Start: End, if applies:		
Thursday	Start: End, if applies:		
Friday	Start: End, if applies:		
Saturday	Start: End, if applies:		
Sunday	Start: End, if applies:		
Follow the scl	hedule listed above (check k Every other week	•	
Start date for	visits (month, day, year)		

If you completed (12), you are done completing this form. Do not complete (13).)

Rev. January 1, 2024





etails of Unsi	upervised Visits		
the judge how you want change No	ows the person in 2 to hav	e unsupervised visits with your childrand pick-up of the children, also call ised by a third-party?	
☐ Non	fessional (list name, if know	exchanges? (Check one): relative or friend (list name, if known) n): % Person in (2) %	
		person in (2) to have with the children	
transporting the	e children.)		
Schedule for	Unsupervised Visits		
	Time	Person to bring children to and from visit	Location of drop-off/pick-up
Monday	Start: End, if applies:		
Tuesday	Start: End, if applies:		
Wednesday	Start: End, if applies:		
Thursday	Start: End, if applies:		
Friday	Start: End, if applies:		
Saturday	Start: End, if applies:		
Sunday	Start: End, if applies:		
Follow the sci	hedule listed above (check	•	

Start date for visits (month, day, year)

DV-105 (For		orm if you have children that have not lived together for			
(Use the space be	elow to list where the child	or children have lived for the last five years. Start with	their cu	rrent location.)	
Name of child or	children:				
		<u>Childre</u>	n lived v	vith (check all th	at apply):
Dates (month/yea	<u>r)</u>	City, State, and Tribal Land	<u>Me</u>	Person in (2)	Other*
From:	Until:	Check here if you want to keep your current location private. List the state only.			
From:	Until:		_ 🔲		
From:	Until:		_ 🔲		
From:	Until:		_ 🗖		
From:	Until:		_ 🗖		
From:	Until:		_ 🔲		
From:	Until:		_ 🔲		
Other* (relations	ship to child):				
		children who have not lived with the child or children l Start with their current location.)	listed ab	ove. List	•
Name of child or	children:				
		<u>Childre</u>	n lived v	vith (check all th	at apply):
Dates (month/yea	<u>r)</u>	City, State, and Tribal Land	<u>Me</u>	Person in (2)	Other*
From:	Until:				
		Check here if you want to keep your current location private. List the state only.		_	_
From:	Until:		_ 🗖		
From:	Until:		_ 🔲		
From:	Until:		_ 🔲		
	Until:		_ 🗖		
From:					
From:	Until:	-	_	_	
	Until: Until:				

another form DV-105(A) and attach it to this form.

DV-108 Request for Orders to Prevent Child Abduction

Case Number:		

This form is attached to DV-105, Request for Child Custody and Visitation Orders.
Use this form to ask for protection if you believe that the person (2) might take the children without your permission

and h	nide them from you.)			
1	Your name:			
2	Name of Person You Want Protection From:			
3	Reasons I Am Afraid of Child Abduction (In this section, explain to the judge why you believe there is a risk that the person 2 will take your children without your permission and hide them from you. The judge will use the information below to decide whether to grant any orders you request on page 2.)			
	The person in ② (check all that apply):			
	a. Has violated or threatened to violate a custody or visitation order.			
	b. Does not have strong ties to California.			
	c. Has done things recently that make it easy to take our children, like (check all that apply): Quit a job Applied for a passport, birth certificate, or school or medical records Closed a bank account Hidden or destroyed documents Sold or gotten rid of property Sold a home or ended a lease			
	d. Has a history of: Abusing me Taking away or hiding our children from me Child abuse Threatening to take away or hide our children from me Abusing other partners Not cooperating with me in parenting			
	e. Has a criminal record			
	f. Has strong ties in: Another county in California (list county): Another state (list state): Another country (list country):			
	g.			

The statements made above are made under penalty of perjury as declared on the request form (DV-100,(32)).

	Orde	ers a Judge Can Make to Prevent	Abduction
		for orders to prevent the person (2) from a	
Chec	k all the orders that you want a	a judge to make (order).	
4	☐ Do Not Move With C	Children Without Permission	
	I ask the judge to order that the judge's permission.	e person in 2 not move with our children	without my written permission or the
5	☐ Turn In and Do Not A	Apply for Passports or Other Imp	portant Documents
	I ask the judge to order the pers	rson in 2 to not apply for passports or other, and to turn in the following documents:	
	by (date):	to (name of person to give documents	s to):
6	☐ Provide Travel Plan	and Documents	
		to travel with our children, the person in (2 should be ordered to give me:
	(Check all that apply.)		
	☐ Children's travel schedule	2	
	Copies of round-trip airlin		
	Addresses and telephone r	numbers where the children can be reache	ed
	•	me in case the children are not returned.	
	Other (describe):		
7	■ Notify Other State of	f Travel Restrictions	
		rson in (2) to register this order with	
	(list county and state):	•	the children can travel to that state for visits

(8) Notify Foreign Embassy or Consulate of Passport Restrictions

I ask the judge to order the person in **2** to notify (*name of embassy or consulate*): of this order and to file proof of the notification with the court by (*date*):

Foreign Custody and Visitation Order

I ask the judge to order the person in **2** to get a custody and visitation order equal to the most recent U.S. order before the child can travel to (*list country*):

for visits.

(Note that foreign orders may be changed or enforced depending on the laws of the country.)

10 Post a Bond

I ask the judge to order the person in **(2)** to post a bond for \$

If the person in (2) takes the children without my permission, I can use this money to bring the children back.

DV-140 Child Custody and Visitation Order	Case Number:
This form is attached to (check one): DV-110 DV-130	
Name of Protected Person:	
Relationship to children: Parent Legal Guardian Other	
Name of Books in ad Bourses	
(2) Name of Restrained Person: Relationship to children: Parent Legal Guardian Other	
(3)	
a. Name:	Date of birth:
b. Name:	
c. Name:	
d. Name:	Date of birth:
(Check here if you have more children to list. On a separate pie top and attach it to this form.)	ece of paper write "DV-140, Children" at the
A No Travel With Children Without Permission Person in 1 Person in 2 Other (name):	
 must have written permission from the other parent, or a court orde a. County of (list): b. State of California 	
c. United States	
d. Other place(s) (list):	
(5) Stop Access to Children's School, Health, and Ot	her Information
a. The person in (2) must not access or have access to the records of	
All the children listed in 3.	
Only the children listed here (names):	
b. From the following (check all that apply):	
☐ Medical, dental, and mental health providers	
☐ School and daycare providers	
Extracurricular activity providers, including summer camps a	and sports teams
☐ Child's employers (including volunteer and unpaid positions)	
Other (describe):	
_	
If you are a provider listed above, you must not release infolisted in (5) a to the person in (2).	ormation or records regarding the children
This is a Count Contain	
This is a Court Order.	

	Judge's Decision on Req	uest for Ord	ders to Prever	nt Child Abduction (a	attach form DV-1
	Child Custody				
a.	Legal Custody (The person that Sole to Person in 1 Sole to Person in 2	Jointly	ns about the child (shared) by persondescribe):	ns in \bigcirc and \bigcirc .	welfare.)
b.	Physical Custody (The person to Sole to Person in 1) Sole to Person in 2	Jointly	(shared) by person		
c.	If the judge granted sole or join (For judge to complete. Check a Judge's reasons given at the Judge's reasons listed here:	all that apply): thearing (See n	ninute order or as	sk for the transcript.)	
	Person in 2 must have this form is attached to form DV-ht to visit with your children temp	110, Temporar	ry Restraining Or	der, this means that the ju	idge has stopped
righ	Person in 2 must have this form is attached to form DV-ht to visit with your children temp	110, Temporan	ry Restraining Ord do not agree with th Children	der, this means that the just this order, attend your co	idge has stopped
	Person in 2 must have this form is attached to form DV-ht to visit with your children temp	110, Temporar porarily. If you Visitation with	ry Restraining Ordonot agree with th Children Person in (der, this means that the just this order, attend your conditions and the second	ndge has stopped ourt hearing.)
righ	Person in 2 must have this form is attached to form DV-ht to visit with your children temp. Supervised (Monitored) V Person to be supervised: Nonprofessional (name and Professional (name, if know)	orarily. If you visitation with Person in 1 relationship to n):	th Children Person in (c child, if known).	der, this means that the just this order, attend your contained by:	ndge has stopped ourt hearing.)
righ	Person in 2 must have this form is attached to form DV-ht to visit with your children temp Supervised (Monitored) V Person to be supervised: Nonprofessional (name and	7 In the property of the prope	th Children Person in (2) Person in (2)	der, this means that the just this order, attend your contained by: % Other:	ndge has stopped ourt hearing.)
righ	Person in 2 must have this form is attached to form DV-ht to visit with your children temp. Supervised (Monitored) Verson to be supervised: Nonprofessional (name and Professional (name, if know) 1) Fees paid by: Person in (2) Person in (1) contact provided	relationship to more stylength of the st	th Children Person in (2) Person in (2)	der, this means that the just this order, attend your control by: % Other:	ourt hearing.)

a.	Person to be supervised: Person in 1 Person in 2 by:
	Nonprofessional (name and relationship to child): Safe location for exchanges: (For more information on safe locations, go to https://selfhelp.courts.ca.gov/guide-supervised-visitation.)
	Professional (list name, if known):
	(1) Fees paid by: Person in (1) % Person in (2) % Other:
	 (2) Person in ① contact provider by (date): Person in ② contact provider by (date): (3) Location of exchanges to be decided by provider.
b.	Provider's contact information, if known Address: Telephone:
a.	Visits With No Supervision (Unmonitored) If the judge granted unsupervised visits to the person in ②, the judge must explain why. (For judge to complete. Check all that apply): Judge's reasons given at the hearing (See minute order or ask for the transcript.)
a.	If the judge granted unsupervised visits to the person in (2), the judge must explain why. (For judge to complete. Check all that apply):
a.	If the judge granted unsupervised visits to the person in (2), the judge must explain why. (For judge to complete. Check all that apply):
a .	If the judge granted unsupervised visits to the person in (2), the judge must explain why. (For judge to complete. Check all that apply):
	If the judge granted unsupervised visits to the person in (2), the judge must explain why. (For judge to complete. Check all that apply): Judge's reasons given at the hearing (See minute order or ask for the transcript.) Judge's reasons listed here:
	If the judge granted unsupervised visits to the person in ②, the judge must explain why. (For judge to complete. Check all that apply): Judge's reasons given at the hearing (See minute order or ask for the transcript.) Judge's reasons listed here: Person in ① Person in ② will visit with the children as follows:
	If the judge granted unsupervised visits to the person in (2), the judge must explain why. (For judge to complete. Check all that apply): Judge's reasons given at the hearing (See minute order or ask for the transcript.) Judge's reasons listed here: Person in (1) Person in (2) will visit with the children as follows:
	If the judge granted unsupervised visits to the person in ②, the judge must explain why. (For judge to complete. Check all that apply): Judge's reasons given at the hearing (See minute order or ask for the transcript.) Judge's reasons listed here: Person in ① Person in ② will visit with the children as follows:

	Time	Person to bring children to and from visit	Location of drop-off/pick
Monday	Start:		
	End, if applies:		
Tuesday	Start:		
	End, if applies:		
Wednesday	Start:		
-	End, if applies:		
Thursday	Start:		
	End, if applies:		
Friday	Start:		
	End, if applies: Start:		
Saturday	End, if applies:		
	Start:		
Sunday	End, if applies:		
Start date f	For visits (month, day, year))	
ountry of H	abitual Residence	Id or children in this case is The	e United States
	and Notice		

D۱	K	4	5
----	---	---	---

Order to Prevent Child Abduction

Case Number:		

This	form is attached to DV-140, Child Custody and Visitation Order.
1	Name of Protected Person:
\cup	Relationship to children: Parent Legal Guardian Other (describe):
2	Name of Restrained Person: Relationship to children: Parent Legal Guardian Other (describe):
3	Court's Decision
	a. There is not a risk that the person in 2 might take the children without proper permission. The judge has not granted any of the orders in 4 – 12.
	b. There is a risk that the person in 2 might take the children without permission because person in 2: (Check all that apply):
	(2) Does not have strong ties to California. (3) Has done things recently that make it easy to take the children (check all that apply): Quit a job Sold a home or ended a lease Closed a bank account Hidden or destroyed documents Sold or gotten rid of property Applied for a passport, birth certificate, or school or medical records (4) Has a history of (check all that apply): Abusing person in Taking the children without permission Abusing other partners Not cooperating with person Tin parenting Child abuse (5) Has a criminal record (6) Has strong ties in: Another county in California (list county): Another state (list states): Another country (list country):
	(8) Other reasons:
4	Orders are Granted as Follows: Do Not Move Without Written Permission of the Other Parent or Court Order The person in 2 must not move with the children outside This county California The United States Other (specify): without written permission from the other parent or a court order.
The 4	Court's Decision Based on the information given, the judge finds that: a.

	Case Number:
)	☐ Turn In and Do Not Apply for Passports or Other Important Documents
/	Person in 2 must not apply for passports or other documents that can be used for travel, like visas and birth certificates, and must turn in the following documents:
	by (date): to (name):
)	☐ Provide Travel Plan and Documents
	Person in 2 must give the person in 1 the following before traveling with the children (<i>check all that apply</i>). Children's travel schedule
	Copies of round-trip airline tickets
	Addresses and telephone numbers where the children can be reached
	An open airline ticket for the person in (1) in case the children are not returned Other (describe):
)	☐ Notify Other State of Travel Restrictions
	Person in 2 must register this order with (list county and state):
	before the children can travel to that state for visits.
)	☐ Notify Foreign Embassy or Consulate of Passport Restrictions
	Person in 2 must notify (name of embassy or consulate):
	of this order and provide the court with proof of the notice by (date):
)	☐ Foreign Custody and Visitation Order
	Person in 2 must get a custody and visitation order equal to the most recent U.S. order before the children car travel to (<i>list country</i>): for visits.
	The court recognizes that foreign orders may be changed or enforced depending on the laws of that country.
)	☐ Post a Bond
/	The person in 2 must post a bond for \$
)	☐ Enforcing Order
	The court authorizes any law enforcement officer to enforce this order. In this county, contact the Child
	Abduction Unit of the Office of the District Attorney at:
_	
2)	Other (list other orders or jurisdictional factors):

Notice to Authorities in Other States and Countries: This court has jurisdiction to make child custody orders under California's Uniform Child Custody Jurisdiction and Enforcement Act (California Family Code, part 3, section 3400 et seq.) and The Hague Convention on the Civil Aspects of International Child Abduction (22 U.S.C. section 9001 et seq.). If jurisdiction is based on other factors, they will be listed above in (12).

PARTY WITHOUT ATTORNEY OF	RATTORNEY	STATE BAR NUMBER:	FOR COURT USE ONLY
NAME:			
FIRM NAME:			
STREET ADDRESS:			
CITY:		STATE: ZIP CODE:	
TELEPHONE NO.:		FAX NO.:	
E-MAIL ADDRESS:			
ATTORNEY FOR (name):			
SUPERIOR COURT OF C	CALIFORNIA, COUNTY OF		
STREET ADDRESS:			
MAILING ADDRESS:			
CITY AND ZIP CODE:			
BRANCH NAME:			
	PETITIONER:		
RI	ESPONDENT:		
OTHER PARTY/PAREN			
OTTENT ANT IN ANEN	VI/OLAIWAIVI.		
INC	COME AND EXPENSE	DECLARATION	CASE NUMBER:
1. Employment (Give	information on your curre	nt job or, if you're unemployed, your most	recent job.)
Fm			• /
Attach copies	ployer's address:		
or your pay	ployer's phone number:		
Stubs for fast	cupation:		
	e job started:		
1 `	-	d.	
	nemployed, date job ende		
9. 1 W	ork about et paid \$ g	hours per week. ross (before taxes) per month	per week per hour.
(If you have more than		-by-11-inch sheet of paper and list the	same information as above for your other
2. Age and education	1		
a. My age is <i>(speci</i>			
	d high school or the equiv	alent: Yes No If no,	highest grade completed (specify):
·			
•	s of college completed (sp		
d. Number of years	s of graduate school comp	leted (specify): Degr	ee(s) obtained (specify):
	professional/occupational		
	vocational training (specif	ý):	
3. Tax information			
a. I last filed	taxes for tax year (specify	year):	
b. My tax filing stat	tus is single	head of household marrie	ed, filing separately
	iling jointly with (specify na		, ,
		·	
c. I file state tax re			
d. I claim the follow	ving number of exemptions	s (including myself) on my taxes (specify).	•
4. Other party's incor	me. I estimate the gross m	nonthly income (before taxes) of the other	party in this case at (specify): \$
This estimate is bas	ed on <i>(explain):</i>		
	ce to answer any questione your answer.) Number	ons on this form, attach an 8 1/2-by-11- per of pages attached:	inch sheet of paper and write the
I declare under penalty any attachments is true		of the State of California that the informati	on contained on all pages of this form and
Date:			
		•	
(TY	PE OR PRINT NAME)	<u></u>	(SIGNATURE OF DECLARANT)

FL-150

	PETITIONER:	CASE NUMBER:	
	RESPONDENT:		
ОТІ	HER PARTY/PARENT/CLAIMANT:		
	ch copies of your pay stubs for the last two months and proof of any other incom rn to the court hearing. <i>(Black out your Social Security number on the pay stub a</i>		eral tax
	ncome (For average monthly, add up all the income you received in each category in the income the total by 12.)	he last 12 months Av Last month mo	erage
а	Salary or wages (gross, before taxes)	\$	Ortany
	Overtime (gross, before taxes)		
C	Commissions or bonuses	\$ <u></u>	
C	l. Public assistance (for example: TANF, SSI, GA/GR) currently receiving		
e	e. Spousal support from this marriage from a different marriage fe		
f	Partner support from this domestic partnership from a different dom	nestic partnership \$	
ç	Pension/retirement fund payments		
r	. Social Security retirement (not SSI)		
į.	Disability: Social Security (not SSI) State disability (SDI)	rivate insurance \$	
j.	Unemployment compensation		
k	·	\$	
l	Other (military allowances, royalty payments) (specify):	\$	
6. I	nvestment income (Attach a schedule showing gross receipts less cash expenses for	each piece of property.)	
	Dividends/interest		
	Rental property income	<u> </u>	
C			
	I. Other (specify):	*	
 	am the owner/sole proprietor business partner other (specify): Name of business (specify): Type of business (specify): Nattach a profit and loss statement for the last two years or a Schedule C from your	ecify):	
8. [Additional income. I received one-time money (lottery winnings, inheritance, etc. amount):	-	
9. [Change in income. My financial situation has changed significantly over the last	12 months because (specify):	
	Deductions Required union dues		st month
	Required union dues	\$ \$	
r.		nt)	
c		*	
6		av deductible*	
f		\$	
ç			
	Assets	To	otal
а	Cash and checking accounts, savings, credit union, money market, and other deposes. Stocks, bonds, and other assets I could easily sell	ıt accounts\$	
	Stocks, bonds, and other assets I could easily sell	\$	
C	. All other property, real and personal <i>(estimate fair market value)</i>	e minus the debts you owe) $^{\$}$	
	eck the box if the spousal support order or judgment was executed by the parties and the court be tains the spousal support payments as taxable income to the recipient and tax deductible to the parties.		ed change

FL-150

	PETITIONER:			CA	SE NUMBER:	
	RESPONDENT:					
ОТІ	HER PARTY/PARENT/CLAIMANT:					
12. Th	e following people live with me:					
N	ame	Age	How the person is related to me (ex: son)	That person		Pays some of the household expenses?
a. b. c. d. e.						Yes No Yes No Yes No Yes No Yes No
13. A v	erage monthly expenses	Estimated	expenses Actual 6	expenses	Propos	sed needs
	If mortgage:	nce	i. Clother j. Educat k. Enterta l. Auto er (insurar m. Insurar auto, h n. Saving s o. Charita p. Monthl (itemiz q. Other (s r. TOTAL the am	ssinment, gifts, xpenses and nce, gas, repnce (life, accidence) ome, or health and investrable contributing payments life below in 14 (specify): EXPENSES counts in a(1)	and vacation transportation airs, bus, etc. dent, etc.; do nents)\$ not include\$
_	stallment payments and debts not	isted abov	ve	Amount	Balance	Date of last payment
'		1 01				Date of last payment
				\$	\$	
				\$	\$	
				\$	\$	
				\$	\$	
				\$	\$	
				\$	\$	
a. b. c. d.	torney fees (This information is required to date, I have paid my attorney thin The source of this money was (specifically still owe the following fees and cost My attorney's hourly rate is (specify) or this fee arrangement.	s amount fo cify): ts to my at	or fees and costs (specify):	\$		
Date:						
	(TYPE OR PRINT NAME OF ATTORNE	Y)			(SIGNATURE OF	- ATTORNEY)

	1210
PETITIONER:	CASE NUMBER:
RESPONDENT:	
OTHER PARTY/PARENT/CLAIMANT:	

`	THERT ART I'M ARENT/OLAIMANT	•		
	(NOTE: I	CHILD SUPPORT INFORMATION Fill out this page only if your case invo		
10 N	·	, , , , , , , , , , , , , , , , , , , ,	, ,	
a.	umber of children I have (specify number): The children spend (If you're not sure about percen	children under the age percent of their time with me and tage or it has not been agreed on, please des	•	e with the other parent.
a. b.	nildren's health-care expenses I do I do not Name of insurance company: Address of insurance company	have health insurance available to me for th	e children through my job).
d.	The monthly cost for the childr (Do not include the amount you	en's health insurance is or would be (specify): r employer pays.)	\$	
18. A	dditional expense for the child	en in this case	Amount per mo	onth
a.	Childcare so I can work or get j	ob training		
b.		red by insurance		
C.	Travel expenses for visitation		\$	
d.	Children's educational or other	special needs (specify below):	\$	
(a	ttach documentation of any item Extraordinary health expenses	to consider the following special financial circ listed here, including court orders): not included in 18b	umstances Amount per month	For how many months?
b.		surance (examples: fire, theft, other	\$	
C.		Idren who are from other relationships and		
0.			\$	
	(2) Names and ages of those			
Tr	* *	nose children create an extreme financial hardship because	\$ (explain):	
20. O 1	ther information I want the cou	rt to know concerning support in my case	(specify):	

How Can I Respond to a Request for Domestic Violence Restraining Order?

I was served with form DV-100, DV-109, or DV-110. What does this mean?

Someone has asked for a domestic violence restraining order against you. On the forms, you are the "person in ②" and the person who wants a restraining order against you is listed in ① on all the forms.

Form DV-100: This form has all the orders that the person in (1) has asked the judge to order.

Form DV-109: Your court hearing (court date) is listed on this form. You should attend the court hearing if you do not agree to the orders requested. If you do not attend, the judge can make orders against you without hearing from you.

Form DV-110: If you were served with form DV-110, it means that the judge granted a temporary restraining order against you. You must follow the orders.

What is a Domestic Violence Restraining Order?

It is a court order that can help protect people who have been abused by someone they have been intimate with, or are closely related to. To be eligible, the person asking for the restraining order must be:

- Someone you date or used to date
- A spouse, ex-spouse, registered domestic partner, or ex-domestic partner
- Someone you live or lived with (more than a roommate)
- Your parent, sibling, child, grandparent, or grandchild related by blood, marriage, or adoption

What can a restraining order do?

A restraining order can include orders for you to:

- Not contact or harm the protected person, including children or others listed as protected people
- Stay away from all protected people and places
- Not have any firearms (guns), firearm parts, or ammunition. This includes homemade or untraceable guns, like "ghost guns."
- Move out of the place that you share with the protected person
- Follow custody and visitation orders
- Pay child support
- Pay spousal support
- Pay debt for property
- Give control of property (examples: cell phone, car, home) to the person asking for protection.

What if I have children with the person asking for a restraining order?

A restraining order can include orders for your children, including listing them as protected persons. It can also include child custody and visitation orders and orders to limit your ability to travel with your children.

How long does the order last?

If the judge granted a temporary restraining order (form DV-110), it will last until the hearing date. At your court hearing, the judge will decide whether to extend the order or cancel the order. The judge can extend the order for up to five years. Custody, visitation, child support, and spousal support orders can last longer than five years and they do not end when the restraining order ends.

How Can I Respond to a Request for Domestic Violence **Restraining Order?**

What do I do next?

Part 1: Turn in or sell prohibited items

If there is a temporary restraining order against you (see form DV-110), then you must immediately turn in, sell, or store any prohibited items you have or own. Prohibited items include:



- Firearms, including any handgun, rifle, shotgun, and assault weapon
- **Firearm parts,** meaning receivers, frames, and any item that may be used as or easily turned into a receiver or frame
- Ammunition, including bullets, shells, cartridges, and clips

You must then prove to the court that you've complied with the orders. Bring form DV-800/JV-270, Receipt for Firearms, Firearm Parts, and Ammunition, to a gun dealer or law enforcement when you turn in your items. After DV-800/JV-270 is complete, file it with the court. You may ask the court for information on how to turn in, sell, or store these items in your city or county. You can also read form DV-800-INFO/JV-270-INFO, How Do I Turn In, Sell, Or Store My Firearms, Firearm Parts, and Ammunition?.

Part 2: Respond in writing (optional)

"Respond" means to let the judge and the other side know whether you agree or disagree with the request for restraining order, and why. Responding in writing is optional and there is no penalty if you don't. If you need more time to prepare for your case, talk to a lawyer or self-help center staff before you file a response.

If you want to respond in writing, complete form DV-120, Response to Request for Domestic Violence Restraining Order. After you complete the form, file it with the court. There is no court fee to file this form. Then "serve" the form on the person asking for the restraining order. "Serve" means to have someone 18 years old or older mail a copy to the person asking for the restraining order. You cannot be the one to mail your papers. The person who mails your form must fill out form DV-250, Proof of Service by Mail. After form DV-250 is completed, file it with the court.

Part 3: Get ready and go to your court hearing

Your court hearing is listed on form DV-109, *Notice of* Court Hearing. You have the option of attending your hearing in-person or remotely (by phone, or videoconference if available). For information on how to attend your hearing remotely, go to the court's website. Some courts may require advance notice. At the hearing, you and the other side will have the opportunity to tell your side of the story. For more information, read form DV-520-INFO, Get Ready for the Restraining Order Court Hearing. If you need more time to prepare your case, you may ask the judge for a new court date. The judge will decide whether to grant your request. Read form DV-115-INFO, How to Ask For a New Hearing Date, for more information. Note that if the judge does give you a new court date and if there is a temporary restraining order against you, the judge will usually extend the temporary restraining order until the next court date.

What if I need an interpreter?

You may use form INT-300 to request an interpreter or ask the clerk how you can request one.

What if I have a disability and need an accommodation?

You may use form MC-410 to request assistance. Contact the disability/ADA coordinator at your local court for more information.

Request for Accommodations



(Domestic Violence Prevention)

Assistive listening systems, computer-assisted real-time captioning, or sign language interpreter services are available if you ask at least five days before the hearing. Contact the clerk's office or go to www.courts.ca.gov/ forms.htm for Disability Accommodation Request (form MC-410). (Civil Code section 54.8.)

DV-120-INFO

How Can I Respond to a Request for Domestic Violence Restraining Order?

Do I need a lawyer?

It's possible to go through this process without a lawyer. But having a restraining order against you may have a lot of consequences, and you may want to hire a lawyer. If you don't hire a lawyer, you can get free help from your court's self-help center.

What if I was arrested or have criminal charges against me?

Anything you write in your court papers or say at a hearing for this case and for any criminal case can be used against you. Talk to a lawyer if you have any concerns about what you can do and say.

Where can I find a self-help center?

Free legal help is available at your court's self-help center. Find your local court's self-help center at www.selfhelp.courts.ca.gov/find. Self-help center staff will not act as your lawyer but may be able to give you information to help you decide what to do in your case, and help you with the forms. Staff may also refer you to other agencies who may be able to help you.

What if I don't obey the order?

The police can arrest you. You can go to jail and pay a fine. You must still follow the orders even if you are not a U.S. citizen. If you are worried about your immigration status, talk to an immigration lawyer.

Can I use the restraining order to get divorced or end a domestic partnership?

No. These forms will not end your marriage or registered domestic partnership. You must file other forms to end your marriage or registered domestic partnership.

What if I want to leave the county or state?

You must still comply with the restraining order, including custody and visitation orders. The restraining order is valid anywhere in the United States.

What if I have more than one restraining order against me?

If the police are called to enforce the order, they will need to follow the rules of enforcement (see "Priority of Enforcement" listed on the back of form DV-110, DV-130, and CR-160). If you have questions about any of the orders against you, contact your local self-help center or talk to a lawyer. Find your local court's self-help center at www.selfhelp.courts.ca.gov/find.

What if I am a victim or survivor of domestic violence?

The National Domestic Violence Hotline provides free and private safety tips. Help is available in over 100 languages. Visit online at *www.thehotline.org* or call 1-800-799-7233; 1-800-787-3224 (TTY).

What if I need a restraining order against the other person?

Do not use form DV-120 to request a domestic violence restraining order. For information on how to file your own restraining order, read form DV-505-INFO. You can also ask the court clerk about free or low-cost legal help.

Information about the court process is also available online

https://selfhelp.courts.ca.gov/respond-to-DV-restraining-order

DV-120

Response to Request for Domestic Violence Restraining Order

Clerk stamps date here when form is filed.

Fill in court name and street address:

Use this form if someone has asked for a domestic violence restraining order against you, and you want to respond in writing. You will need a copy of form DV-100, *Request for Domestic Violence Restraining Order*, that was filled out by the person who asked for a restraining order against you. There is no cost to file this form with the court.

Do not use this form if you want to ask for your own restraining order. Read <u>form DV-500-INFO</u>, *Can a Domestic Violence Restraining Order Help Me?* to find out more about this type of restraining order.

in case number: se Number:
rson in 1 to have this information, lawyer, give their information.)
Fax:

3 Your Hearing Date (Court Date)



Your hearing date is listed on form DV-109, *Notice of Court Hearing*. If you do not agree to having a restraining order against you, attend your hearing date. If you do not attend your hearing, the judge could grant a restraining order that could last up to five years.

	Case Number:
pers	w to complete this form: To answer the questions below, look at the form DV-100 filled out by the son in ①. Tip: When the restraining order forms say "the person ② " that means you, and the "person ① " means the person who is asking for a restraining order against you.
4	Information About You (see item 2) on form DV-100)
	The person in 1 listed your name, age, gender, and date of birth. If any of the information is incorrect, use the space below to give the correct information.
5	Your Relationship to the Person in 1
	In item 3 of form DV-100, has the person in 1 correctly described your relationship with them? Yes No If no, what is your relationship with the person in 1?:
6	History of Court Cases and Restraining Orders (see item 4) on form DV-100)
	The person in 1 may have listed other court cases or restraining orders involving you. If information is incorrect or missing, use the space below to give information.
	Check here if you are including a copy of restraining order or court order that you want the judge to know about
	☐ Other Protected People
	If the judge grants a restraining order, it can include family or household members of the person in ①. See item ® on form DV-100 to see if the person in ① is asking for other people to be protected by the restraining order.
	a. I agree to the order requested.
	b.
8	Order to Not Abuse (see item 10) on form DV-100)
	a.
	b. I do not agree to the order requested. Explain why you disagree, or describe a different order that you would agree to:

	Case Number:
9 🗆	No-Contact Order (see item (11) on form DV-100)
o a.	☐ I agree to the order requested.
	☐ I do not agree to the order requested.
	Explain why you disagree, or describe a different order that you would agree to:
10	Stay-Away Order (see item 12) on form DV-100)
a.	☐ I agree to the orders requested.
b.	☐ I do not agree to the orders requested.
	Explain why you disagree, or describe a different order that you would agree to:
11	Order to Move Out (see item 13) on form DV-100)
a.	☐ I agree to the order requested.
b.	☐ I do not agree to the order requested.
	Explain why you disagree, or describe a different order that you would agree to:
12	Other Orders (see item 14) on form DV-100)
a.	☐ I agree to the order requested.
b.	I do not agree to the order requested.
	Explain why you disagree, or describe a different order that you would agree to:
13	Child Custody and Visitation (see item 15) on form DV-100 and DV-105)
a.	☐ I am not the parent of the child listed in form DV-105, Request for Child Custody and Visitation Orders
b.	☐ I am the parent of the child or children listed in form DV-105 (check one):
	(1) I agree to the order requested.
	(2) I do not agree to the orders requested. (Complete form DV-125, <i>Response to Request for Child</i>
	Custody and Visitation Orders, and attach it to this form.)

	Case Nu	mber:
14)	Protect Animals (see item (16) on form DV-100)	
-	 a. I agree to the orders requested. b. I do not agree to the orders requested. Explain why you disagree, or describe a different order that you would agree to:	
15	☐ Control of Property (see item 17) on form DV-100)	
	 a.	
	 Health and Other Insurance (see item 18) on form DV-100) a. ☐ I agree to the order requested. b. ☐ I do not agree to the order requested. Explain why you disagree, or describe a different order that you would agree to: _ 	
-	Record Communications (see item 19) on form DV-100) a. I agree to the order requested. b. I do not agree to the order requested.	
18 a. b.	 □ Property Restraint (see item (20) on form DV-100) a. □ I agree to the order requested. b. □ I do not agree to the order requested. 	
(19) <u></u>	Explain why you disagree, or describe a different order that you would agree to:	
a.	 a.	

	Case Number:
20 Pay Expenses Caused by the Abuse (see item 23) on for	m DV-100)
a. I agree to the order requested.	
b. I do not agree to the order requested.	
Explain why you disagree, or describe a different order that you would	d agree to:
21 Child Support (see item 24) on form DV-100)	
a. I agree to the order requested.	
b. I do not agree to the order requested.	
c. I agree to pay guideline child support. (Learn more about guideline www.courts.ca.gov/selfhelp-support.htm.)	ne child support at
22	
a. I agree to the order requested.	
b. I do not agree to the order requested.	
Explain why you disagree, or describe a different order that you would	d agree to:
23 Lawyer's Fees and Costs	
If the person in (1) checked item (26) on form DV-100, this means that the	ey have asked the judge to order you to
pay their lawyer's fees and costs. You may also ask for lawyer's fees and to pay for your lawyer's fees and cost if:	costs. The judge can order the person in 1
(1) The person in ①'s request for restraining order is denied;	
(2) The judge decides that the request was frivolous or was made only delay; and	to abuse, intimidate, or cause unneeded
(3) The person in (1) can afford to pay for your lawyer s fees and costs	S.
Check here if you want the person in 1 to pay for some or all of yo	ur lawyer s fees and costs.
24 Batterer Intervention Program (see item (27) on form DV-I	100)
a. I agree to the order requested.	
b. I do not agree to the order requested.	
Explain why you disagree, or describe a different order that you would	d agree to:

	Case Number:
25 Transfer Wireless Phone Account (see item 28) on form D	V-100)
a. I agree to the order requested.	
b. I do not agree to the order requested.	
Explain why you disagree, or describe a different order that you would	agree to:
26 Firearms (Guns), Firearm Parts, or Ammunition (see item (2	9) on form DV-100)
If you were served with form DV-110, <i>Temporary Restraining Order</i> , you DV-110. You must file a receipt with the court from the law enforcement at hours often you marked form DV 110. You may use form DV 200/IV	agency or a licensed gun dealer within
48 hours after you received form DV-110. You may use form DV-800/JV-Parts, and Ammunition.	270, Receipt for Firearms, Firearm
(Check all that apply)	
 a. I do not own or have any prohibited items (firearms (guns), prohib b. I have turned in all prohibited items that I have or own to law enfo licensed gun dealer. A copy of the receipt showing that I turned in (check all that apply): is attached has already been 	rcement or sold/stored them with a , sold, or stored the prohibited items
c. I ask for an exception to carry a firearm for work only. (You will be required you to have a firearm, and that your employer cannot reast firearm is not needed. If you are a peace officer, there are addition (Give details, like what your job is and why you need a firearm):	sign you to another position where a
 Cannot Look for Protected People (see item 30 on form DV-1) a.	
Additional Reasons I Do Not Agree with the Request (a Explain why you do not agree to any of the orders requested by the person	
-	
-	
Check here if you need more space. Attach a sheet of paper and write Agree with the Request" at the top.	"DV-120, Additional Reasons I Do Not
This is not a Court Order.	

		Case Number:
☐ My Out-of-	Pocket Expenses	<u>L</u>
person in 1 to pa		the court hearing, I ask the judge to order the temporary restraining order was granted without
For:	Because:	Amount: \$
		Amount: \$
For:	Because:	Amount: \$
Your signature		te of California that the information above is true and
Your signature	enalty of perjury under the laws of the Stat	
Your signature I declare under pe correct. Date:	enalty of perjury under the laws of the Stat	
Your signature I declare under pe correct. Date: Type	enalty of perjury under the laws of the State	te of California that the information above is true and
Your signature I declare under percorrect. Date: Type	nalty of perjury under the laws of the State	te of California that the information above is true and

Your Next Steps

- Turn in your completed form with the court.
- If the person in (1) asked for child support, spousal support, or lawyer's fees, you must complete form FL-150 *Income and Expense Declaration*. If the person in (1) is only asking for child support (item 24 on form DV-100), you may be eligible to fill out a simpler form, form FL-155. Read form DV-570 to see if you are eligible to fill out form FL-155. Before your court date, you must file form FL-150 or FL-155 with the court.
- Have someone else (not you) mail the person in 1 a copy of your forms, and complete form DV-250, *Proof of Service by Mail*. File form DV-250 with the court. (*The person who mails this form must be at least 18 years old and cannot be you or someone protected on the restraining order*.)
- Prepare for your court date by gathering evidence or witnesses, if you have any. Learn more at https://selfhelp.courts.ca.gov/respond-domestic-violence-restraining-order. More information is also available on form DV-120-INFO, How Can I Respond to a Request for Domestic Violence Restraining Order?

DV-800-INFO/JV-270-INFO How Do I Turn In, Sell, or Store My Firearms. Firearm Parts, and Ammunition?

What do I need to turn in, sell, or store?

You must turn in, sell, or store all of the following prohibited items that you have or own:

- Firearms, including any handgun, rifle, shotgun, and assault weapon;
- Firearm parts, includes receivers, frames, and any item that may be used as or easily turned into a receiver or frame (also called "ghost guns"); and
- Ammunition, including bullets, shells, cartridges, and clips.

How do I properly turn in, sell, or store the prohibited items?

You must take them to:

Law enforcement, who will accept all prohibited items for safekeeping or to destroy,

A licensed gun dealer, who can buy or store your firearms. If you have firearm parts or ammunition, call ahead for more information.

When do I turn in, sell, or store prohibited items?

Immediately, if law enforcement asks you to. Otherwise, within 24 hours of being served, or told by a judge to do so.

Can I give my prohibited items to family or friends?

No, only to law enforcement or a licensed gun dealer. You cannot give your prohibited items to a family member, friend, or anyone else.

Do I have to pay a fee to store prohibited items?

You may have to pay a fee. Contact law enforcement or a licensed gun dealer about fees and whether they have space to store your items.

How do I take prohibited items to law enforcement?

Call your local law enforcement agency to ask about their procedures. They will give you specific instructions, like making sure your firearms are unloaded and in the trunk of the car. Take a copy of the restraining order with you. Do not bring your firearms to court.

If I turn in my firearms to law enforcement, how long will they keep them?

It depends. There are procedures for getting your firearms back after a restraining order expires. Ask the law enforcement agency.

After I give my firearms to law enforcement, can I change my mind?

Yes. You are allowed to make one sale through a licensed gun dealer. To do this, a licensed gun dealer must present a bill of sale to your local law enforcement agency. The law enforcement agency will give the licensed gun dealer the firearms you are selling.

How do I prove to the judge that I have complied with (obeyed) the orders?

- Bring a copy of form DV-800/JV-270, Receipt for Firearms, Firearm Parts, and Ammunition, with you, and ask the dealer or officer to complete and sign the form.
- File form DV-800/JV-270 with the court. Make sure you get two copies. All receipts must be filed with the court within 48 hours from the time you were served with the restraining order, unless the judge gave you another deadline.

DV-800-INFO/JV-270-INFO How Do I Turn In, Sell, or Store My Firearms, Firearm Parts, and Ammunition?

Do I need to bring a copy of the receipt to anyone besides the judge?

Yes, if:

- Law enforcement served you with the restraining order, you must give them a copy of your receipt (example: form DV-800/JV-270). If you don't know who served you with the restraining order, ask the court clerk for a copy of the proof of service form for the restraining order. The law enforcement agency is listed on that form.
- You did not obey the order when you were supposed to, and the court notified law enforcement or a prosecuting attorney. (Tip: Look at forms DV-110, DV-130, or DV-820 to see if the court notified another agency. If the court did, give a copy of the receipt to the agencies listed on any of the forms).

Where can I find free help?

Free legal help is available at your court's self-help center. Find your local court's self-help center at www.selfhelp.courts.ca.gov/find. Self-help center staff will not act as your lawyer but may be able to give you information to help you decide what to do in your case, and help you with the forms. Staff may also refer you to other agencies who may be able to help you.

More information on how to obey these orders is available online

https://selfhelp.courts.ca.gov/respond-to-DVrestraining-order/obey-firearms-orders.

Person Asking For Protection: Name: 2 Your Information (Restrained Person) a. Your Name: b. Your Address (This address could be used by the court and by the person in 1 to send you official court dates, orders, and papers. For privacy, you may use another address like a post office box, or another person's address, if you have their permission and can get your mail regularly. If you have a lawyer, give their information.) Address: City: State: Zip: Telephone: Email Address: C. Your Lawyer (if you have one for this case): Name: Firm Name: State Bar No.: Firm Name: To the Restrained Person: If a judge has ordered you to turn in, sell, or store your firearms (guns), firearm parts, and ammunition, use this form to prove to the judge that you have obeyed their orders. Take this form to a law enforcement officer or a licensed gun dealer to complete (4) or (5). For more information on how to properly turn in your items, read form DV-800-INFO/JV-270-INFO, How Do I Turn In, Sell, or Store My Firearms, Firearm Parts, and Ammunition?	DV-800/JV-270 Receipt for Firearms, Fire Parts, and Ammunition	Clerk stamps date here when form is filed.
a. Your Name: b. Your Address (This address could be used by the court and by the person in ① to send you official court dates, orders, and papers. For privacy, you may use another address like a post office box, or another person's address; if you have their permission and can get your mail regularly. If you have a lawyer, give their information.) Address: City: State: Zip: Telephone: Fax: Email Address: c. Your Lawyer (if you have one for this case): Name: State Bar No.: Firm Name: 3 To the Restrained Person: If a judge has ordered you to turn in, sell, or store your firearms (guns), firearm parts, and ammunition, use this form to prove to the judge that you have obeyed their orders. Take this form to a law enforcement officer or a licensed gun dealer to complete (4) or ⑤. For more information on how to properly turn in your items, read form DV-800-INFO/IV-270-INFO, How Do I Turn In, Sell, or Store My Firearms, Firearm Parts, and Ammunition? To Law Enforcement (Complete the section below. Keep a copy and give the original to the person in ②.) Name of Law Enforcement Agency: Name of Law Enforcement Agency: Name of Law Enforcement Agency: Email address: Items Surrendered a. Firearms, firearm parts, and ammunition transferred on: Date: Time: Ja.m. Jp.m. b. List of items. (List all the items surrendered by the person in ②.) You may attach a separate form from your agency (e.g., a property report), use ⑥, or both.) Check below if you have attached a separate form: Separate form is attached. (If it does not include all surrendered items, list additional items in ⑥.) I declare under penalty of perjury under the laws of the State of California that the information above is	1 Person Asking For Protection:	
b. Your Address (This address could be used by the court and by the person in ① to send you official court dates, orders, and papers. For privacy, you may use another address like a post office box, or another person's address, if you have their permission and can get your mail regularly. If you have a lawyer, give their information.) Address: City:	2 Your Information (Restrained Person)	
(This address could be used by the court and by the person in ① to send you official court dates, orders, and papers. For privacy, you may use another address like a post office box, or another person's address; if you have their permission and can get your mail regularly. If you have their permission and can get your mail regularly. If you have a lawyer, give their information.) Address: City: State: Zip:		
send you official court dates, orders, and papers. For privacy, you may use another address like a post office box, or another person's address; if you have their permission and can get your mail regularly. If you have a lawyer, give their information.) Address: City: State: Zip:	b. Your Address	
use another address like a post office box, or another person's address, if you have their permission and can get your mail regularly. If you have a lawyer, give their information.) Address: City: State: Zip: Telephone: Email Address: C. Your Lawyer (if you have one for this case): Name: State Bar No.: Firm Name: 3 To the Restrained Person: If a judge has ordered you to turn in, sell, or store your firearms (guns), firearm parts, and ammunition, use this form to prove to the judge that you have obeyed their orders. Take this form to a law enforcement officer or a licensed gun dealer to complete (4) or (5). For more information on how to properly turn in your items, read form DV-800-INFO/IV-270-INFO, How Do I Turn In, Sell, or Store My Firearms, Firearm Parts, and Ammunition? 40 To Law Enforcement (Complete the section below. Keep a copy and give the original to the person in (2).) Name of Law Enforcement Agency: Name of Law Enforcement Agency: Telephone number: Email address: Items Surrendered a. Firearms, firearm parts, and ammunition transferred on: Date: Time: Date: Time: Ja.m. p.m. b. List of items. (List all the items surrendered by the person in (2). You may attach a separate form: Separate form is attached. (If it does not include all surrendered items, list additional items in (6).) I declare under penalty of perjury under the laws of the State of California that the information above is	(This address could be used by the court and by the person i	n(1) to
if you have their permission and can get your mail regularly. If you have a lawyer, give their information.) Address: City: State: Zip: Telephone: Fax: Email Address: C. Your Lawyer (if you have one for this case): Name: State Bar No.: Firm Name: State Bar No.: Firm Name: If a judge has ordered you to turn in, sell, or store your firearms (guns), firearm parts, and ammunition, use this form to prove to the judge that you have obeyed their orders. Take this form to a law enforcement officer or a licensed gun dealer to complete (4) or (5). For more information on how to properly turn in your items, read form DV-800-INFO/JV-270-INFO, How Do 1 Turn In, Sell, or Store My Firearms, Firearm Parts, and Ammunition? To Law Enforcement (Complete the section below. Keep a copy and give the original to the person in (2).) Name of Law Enforcement Agency: Name of Law Enforcement Agent: Address: Telephone number: Email address: Items Surrendered a. Firearm parts, and ammunition transferred on: Date: Date: Time:	send you official court dates, orders, and papers. For privac-	y, you may 's address
Address: City: State: Zip: Telephone: Fax: Email Address: C. Your Lawyer (if you have one for this case): Name: State Bar No.: Firm Name: State Bar No.: To the Restrained Person: If a judge has ordered you to turn in, sell, or store your firearms (guns), firearm parts, and ammunition, use this form to prove to the judge that you have obeyed their orders. Take this form to a law enforcement officer or a licensed gun dealer to complete (4) or (5). For more information on how to properly turn in your items, read form DV-800-INFO/JV-270-INFO, How Do 1 Turn In, Sell, or Store My Firearms, Firearm Parts, and Ammunition? To Law Enforcement (Complete the section below. Keep a copy and give the original to the person in (2).) Name of Law Enforcement Agent: Address: Telephone number: Email address: Items Surrendered a. Firearm parts, and ammunition transferred on: Date: Date: Time: Date: A.m. p.m. b. List of items. (List all the items surrendered by the person in (2). You may attach a separate form from your agency (e.g., a property report), use (6), or both.) Check below if you have attached a separate form: General Firearm parts, is additional items in (6).) I declare under penalty of perjury under the laws of the State of California that the information above is true and correct.	if you have their permission and can get your mail regularly	. If you Fill in court name and street address:
City:	have a lawyer, give their information.)	Superior Court of California, County of
Telephone: Fax: Email Address: c. Your Lawyer (if you have one for this case): Name: State Bar No.: Case Number: If a judge has ordered you to turn in, sell, or store your firearms (guns), firearm parts, and ammunition, use this form to prove to the judge that you have obeyed their orders. Take this form to a law enforcement officer or a licensed gun dealer to complete (a) or (a). For more information on how to properly turn in your items, read form DV-800-INFO/JV-270-INFO, How Do 1 Turn In, Sell, or Store My Firearms, Firearm Parts, and Ammunition? To Law Enforcement (Complete the section below. Keep a copy and give the original to the person in (a).) Name of Law Enforcement Agency: Name of Law Enforcement Agent: Address: Telephone number: Email address: Telephone number: Image in a munition transferred on: Date: Image in a munition in a munition transferred on: Date: Image in a munition in a munition transferred on: Date: Image in a munition in a munition transferred on: Date: Image in a munition in a munition in a separate form from your agency (e.g., a property report), use (a), or both.) Check below if you have attached a separate form: I declare under penalty of perjury under the laws of the State of California that the information above is true and correct.		
Email Address: c. Your Lawyer (if you have one for this case): Name: State Bar No.: Firm Name: 3 To the Restrained Person: If a judge has ordered you to turn in, sell, or store your firearms (guns), firearm parts, and ammunition, use this form to prove to the judge that you have obeyed their orders. Take this form to a law enforcement officer or a licensed gun dealer to complete (4) or (5). For more information on how to properly turn in your items, read form DV-800-INFO/JV-270-INFO, How Do I Turn In, Sell, or Store My Firearms, Firearm Parts, and Ammunition? To Law Enforcement (Complete the section below. Keep a copy and give the original to the person in (2).) Name of Law Enforcement Agent:		
c. Your Lawyer (if you have one for this case): Name: State Bar No.: Firm Name: State Bar No.: If a judge has ordered you to turn in, sell, or store your firearms (guns), firearm parts, and ammunition, use this form to prove to the judge that you have obeyed their orders. Take this form to a law enforcement officer or a licensed gun dealer to complete (4) or (5). For more information on how to properly turn in your items, read form DV-800-INFO/JV-270-INFO, How Do I Turn In, Sell, or Store My Firearms, Firearm Parts, and Ammunition? To Law Enforcement (Complete the section below. Keep a copy and give the original to the person in (2).) Name of Law Enforcement Agency: Name of Law Enforcement Agent: Address: Telephone number: Email address: Items Surrendered a. Firearms, firearm parts, and ammunition transferred on:		
Name: State Bar No.: Case Number: State Bar No.:	Email Address:	
Firm Name: State Bar No.: Firm Name: State Bar No.: Firm Name: State Bar No.: Firm Name: State Bar No.: Firm Name: State Bar No.: Firm Name: State Bar No.: Firm Name: State Bar No.: State Bar N	c. Your Lawyer (if you have one for this case):	
To the Restrained Person: If a judge has ordered you to turn in, sell, or store your firearms (guns), firearm parts, and ammunition, use this form to prove to the judge that you have obeyed their orders. Take this form to a law enforcement officer or a licensed gun dealer to complete (4) or (5). For more information on how to properly turn in your items, read form DV-800-INFO/JV-270-INFO, How Do I Turn In, Sell, or Store My Firearms, Firearm Parts, and Ammunition? To Law Enforcement (Complete the section below. Keep a copy and give the original to the person in (2).) Name of Law Enforcement Agency: Name of Law Enforcement Agent: Address: Telephone number: Email address: Items Surrendered a. Firearms, firearm parts, and ammunition transferred on: Date: Time: Time: a.m. p.m. b. List of items. (List all the items surrendered by the person in (2). You may attach a separate form from your agency (e.g., a property report), use (6), or both.) Check below if you have attached a separate form: Separate form is attached. (If it does not include all surrendered items, list additional items in (6).) I declare under penalty of perjury under the laws of the State of California that the information above is true and correct.	Name: State Bar No.:	Case Number:
If a judge has ordered you to turn in, sell, or store your firearms (guns), firearm parts, and ammunition, use this form to prove to the judge that you have obeyed their orders. Take this form to a law enforcement officer or a licensed gun dealer to complete (4) or (5). For more information on how to properly turn in your items, read form DV-800-INFO/JV-270-INFO, How Do I Turn In, Sell, or Store My Firearms, Firearm Parts, and Ammunition? To Law Enforcement (Complete the section below. Keep a copy and give the original to the person in (2).) Name of Law Enforcement Agent: Address: Telephone number: Email address: Items Surrendered a. Firearms, firearm parts, and ammunition transferred on: Date: Time: ———————————————————————————————————	Firm Name:	
(Complete the section below. Keep a copy and give the original to the person in ②.) Name of Law Enforcement Agent: Name of Law Enforcement Agent: Address: Telephone number: Email address: Items Surrendered a. Firearms, firearm parts, and ammunition transferred on: Date: Time: a.m. p.m. b. List of items. (List all the items surrendered by the person in ②.) You may attach a separate form from your agency (e.g., a property report), use ⑥, or both.) Check below if you have attached a separate form: Separate form is attached. (If it does not include all surrendered items, list additional items in ⑥.) I declare under penalty of perjury under the laws of the State of California that the information above is true and correct.		
Name of Law Enforcement Agent: Name of Law Enforcement Agent: Address: Telephone number: Email address: Items Surrendered a. Firearms, firearm parts, and ammunition transferred on: Date: Time: a.m. p.m. b. List of items. (List all the items surrendered by the person in 2). You may attach a separate form from your agency (e.g., a property report), use 6, or both.) Check below if you have attached a separate form: Separate form is attached. (If it does not include all surrendered items, list additional items in 6).) I declare under penalty of perjury under the laws of the State of California that the information above is true and correct.	To Law Enforce	ement
Name of Law Enforcement Agent: Name of Law Enforcement Agent: Address: Telephone number: Email address: Items Surrendered a. Firearms, firearm parts, and ammunition transferred on: Date: Time: a.m. p.m. b. List of items. (List all the items surrendered by the person in 2). You may attach a separate form from your agency (e.g., a property report), use 6, or both.) Check below if you have attached a separate form: Separate form is attached. (If it does not include all surrendered items, list additional items in 6).) I declare under penalty of perjury under the laws of the State of California that the information above is true and correct.	(Complete the section below. Keep a copy and give the origin	al to the person in (2).)
Address: Email address: Items Surrendered a. Firearms, firearm parts, and ammunition transferred on: Date: Time: a.m p.m. b. List of items. (List all the items surrendered by the person in 2). You may attach a separate form from your agency (e.g., a property report), use 6, or both.) Check below if you have attached a separate form: Separate form is attached. (If it does not include all surrendered items, list additional items in 6).) I declare under penalty of perjury under the laws of the State of California that the information above is true and correct.		
Items Surrendered a. Firearms, firearm parts, and ammunition transferred on: Date: Time: a.mp.m. b. List of items. (List all the items surrendered by the person in 2). You may attach a separate form from your agency (e.g., a property report), use 6, or both.) Check below if you have attached a separate form: Separate form is attached. (If it does not include all surrendered items, list additional items in 6).) I declare under penalty of perjury under the laws of the State of California that the information above is true and correct.	Name of Law Enforcement Agent:	
Items Surrendered a. Firearms, firearm parts, and ammunition transferred on: Date: Time: a.mp.m. b. List of items. (List all the items surrendered by the person in 2). You may attach a separate form from your agency (e.g., a property report), use 6, or both.) Check below if you have attached a separate form: Separate form is attached. (If it does not include all surrendered items, list additional items in 6).) I declare under penalty of perjury under the laws of the State of California that the information above is true and correct.	Address:	
 a. Firearms, firearm parts, and ammunition transferred on:	Telephone number: Email	address:
Date: Time: a.mp.m. b. List of items. (List all the items surrendered by the person in 2). You may attach a separate form from your agency (e.g., a property report), use 6, or both.) Check below if you have attached a separate form: Separate form is attached. (If it does not include all surrendered items, list additional items in 6).) I declare under penalty of perjury under the laws of the State of California that the information above is true and correct.	Items Surrendered	
b. List of items. (List all the items surrendered by the person in 2). You may attach a separate form from your agency (e.g., a property report), use 6, or both.) Check below if you have attached a separate form: Separate form is attached. (If it does not include all surrendered items, list additional items in 6).) I declare under penalty of perjury under the laws of the State of California that the information above is true and correct.	a. Firearms, firearm parts, and ammunition transferred on:	
agency (e.g., a property report), use 6 , or both.) Check below if you have attached a separate form: Separate form is attached. (If it does not include all surrendered items, list additional items in 6 .) I declare under penalty of perjury under the laws of the State of California that the information above is true and correct.	Date: Time:	a.m. p.m.
true and correct.	agency (e.g., a property report), use (6), or both.) Check b	elow if you have attached a separate form:
Signature of law enforcement agent		of California that the information above is
	Signature of law enforcement agent	

	To License	d Gun Dealer			
(Complete the section below. Ke	eep a copy and give the	original to the person in (2).)		
Name of Licensed Gun Dealer: _					
License number:					
Address:					
Telephone number:	F	Email address:			
Items Stored or Sold					
a. Firearms, firearm parts, and					
Date:	Time:	a.mp.m.			
b. List of items. (List all the ite	ms surrendered by the p	person in 2). You may attack	h a separat	te form (e	e.g.,
DOJ's Report of Firearm Acc	_	_			
Separate form is attache	ed. (If it does not include	e all surrendered items, list a	additional	items in (6 .)
I declare under penalty of perjui	ry under the laws of the	State of California that the	informatio	n above i	S
true and correct.	in in in in in in in the	2 or carrottina that the		uco. c i	
Signature of licensed gun de	aler				
v o					
a. Firearms and firearm parts	r ed Model	Serial Number, if there is one	Sold	Stored	
a. Firearms and firearm parts Make (1)	Model	if there is one		Stored	To be destro
a. Firearms and firearm parts Make (1)	Model	if there is one		Stored	
a. Firearms and firearm parts Make (1)	Model	if there is one		00000	destro
a. Firearms and firearm parts Make (1)	Model	Amount	Sold	Stored	destro
a. Firearms and firearm parts Make (1)	Model	Amount	Sold	00000	destro
a. Firearms and firearm parts Make (1)	Model	Amount	Sold	00000	destro
a. Firearms and firearm parts Make (1)	Model	Amount	Sold	00000	destro
Make (1)	Model	Amount	Sold	00000	

Case Number:



sides the items listed on page 2 or in an attached form, cearms (guns), firearm parts, or ammunition? No Yes (If yes, check one of the boxes below:) a. I filed a Receipt for Firearms, Firearm Parts, and Ammurproof for those items with the court on (date): b. I am filing the proof for those firearms (guns), firearm parts.	unition (form DV-800/JV-270) or other
A No Yes (If yes, check one of the boxes below:) a. I filed a Receipt for Firearms, Firearm Parts, and Ammurproof for those items with the court on (date): b. I am filing the proof for those firearms (guns), firearm parts	unition (form DV-800/JV-270) or other
Yes (If yes, check one of the boxes below:) a. I filed a Receipt for Firearms, Firearm Parts, and Ammurproof for those items with the court on (date): b. I am filing the proof for those firearms (guns), firearm parts	
 a. I filed a <i>Receipt for Firearms, Firearm Parts, and Ammu</i> proof for those items with the court on (<i>date</i>): b. I am filing the proof for those firearms (guns), firearm parts 	
proof for those items with the court on (date): b. I am filing the proof for those firearms (guns), firearm page 1.	
	arts, or ammunition along with this proof.
our signature	
eclare under penalty of perjury under the laws of the State of Californect.	ornia that the information above is true and
te:	
	our name

Your Next Steps

- After the form is complete, make two additional copies. Take the copies and original to the court clerk to file.
- If law enforcement served you with the restraining order, give a copy to the law enforcement agency that served you with the restraining order.
- Keep a copy for yourself.

Note that failure to file a receipt with the court and with the law enforcement agency is a violation of the judge's order.

	DV-250 Proof of Service by Mail	Clerk stamps date here when form is filed.
1	Name of Person Asking for Protection:	
2	Name of Person to Be Restrained:	
3	Notice to Server The server must: Be 18 years of age or over. Not be listed in items 1, 2 or 3 of form DV-100, Request for Domestic Violence Restraining Order. Mail a copy of all documents checked in 4 to the person in 5.	Fill in court name and street address: Superior Court of California, County of
4	I (the server) am 18 years of age or over and live in or am employed in the county where the mailing took place. I mailed a copy of all documents checked below to the person in 5: a. DV-112, Waiver of Hearing on Denied Request for Temporary Restraining Order b. DV-120, Response to Request for Domestic Violence Restraining c. FL-150, Income and Expense Declaration d. FL-155, Simplified Financial Statement e. DV-130, Restraining Order After Hearing (Order of Protection) f. Other (specify):	
5	I placed copies of the documents checked above in a sealed envelope a a. Name of person served:	nd mailed them as described below:
	b. To this address: City: C. Mailed on (date): d. Mailed from (city):	Zip:
6	Server's Information Name: Address:	
	Telephone: If you are a registered process server: County of registration: Registration	on number:
7	I declare under penalty of perjury under the laws of the State of California correct. Date:	
	Type or print server's name Server to sign her	re

DV-125 Response to Request for Child Custody and Visitation Orders

Case Number:	

This form is attached to form DV-120.

How to complete this form: To answer the questions below, look at the form DV-105 filled out by the person in ①. Tip: Where form DV-105 refers to "person in ②," that means you. If you need more space to complete your answer, you can use a separate piece of paper and attach it to this form. Include a title at the top of the paper (example: DV-125, Custody of Children).

1	Person Asking for Protection (see 1) on form DV-105)
	a. Name:
	b. Relationship to children: Parent Legal Guardian Other (describe):
2	Your Information
\cup	a. Name:
	b. Relationship to children: Parent Legal Guardian Other (describe):
3	Children (see 3) on form DV-105)
	a. I am the parent of the child or children listed on form DV-105.
	b.
	c.
	d. Other (describe):
4	City and State Where Children Lived (see 4) on form DV-105)
	a. I agree with the information given by the person in 1.
	b.
5	History of Court Cases Involving Children (see (5) on form DV-105)
	The person in 1 may have listed other court cases involving your children. If information is incorrect or missing,
	use the space below to give information.
	(Check all that apply. List where it was filed (city, state, or tribe), year it was filed, and case number, if known.)
	Custody or Divorce
	Criminal
	Juvenile Court (child welfare, juvenile justice)
	☐ Guardianship Other (example: child support case)
	(If a judge has already made a custody or visitation order for children in this case, attach a copy of the order if you have one.)

6		No Travel With Children Without Permission (see 6 on form DV-105)
	a.	☐ I agree to the order requested.
	b.	I do not agree to the order requested because:
	c.	☐ I would agree to a different order (describe the order you would agree to):
7		Stop Access to Children's School, Health, and Other Information (see 7 on form DV-105)
	a.	☐ I agree to the order requested.
	b.	I do not agree to the order requested because:
	c.	☐ I would agree to a different order (describe the order you would agree to):
	_	
8	Ч	Request for Orders to Prevent Child Abduction (see 4-10 on form DV-108)
	a.	I agree to the order requested.
	b.	I do not agree to the order requested because:
	c.	I would agree to a different order (describe the order you would agree to):
9		Custody of Children (see (9) on form DV-105)
	a.	☐ I agree to the order requested.
	b.	☐ I do not agree to the order requested because:
	c.	☐ I would agree to a different order:
		Legal Custody (The person that makes decisions about the child's health, education, and welfare.) (check one):
		Sole to me
		☐ Sole to person in ① ☐ Jointly (shared) by persons in ① and me. ☐ Other (describe):
		Physical Custody (<i>The person that the child regularly lives with.</i>) (check one):
		Sole to me
		Sole to person in (1)
		Jointly (shared) by persons in 1 and me. Other (describe):

Case Number:

☐ I agree to the order requested. ☐ I do not agree to the order requested because: ☐ I would agree to a different order: (Use the lines or chart below to describe the parenting time you want. Give as much detail as you can.)												
												_
										Time	Person to bring children to and from visit	Location of drop-off/pic
Monday	Start:											
Monday	End, if applies:											
Tuesday	Start:											
Tuesday	End, if applies:											
Wadnaaday	Start:											
Wednesday	End, if applies:											
Thursday	Start:											
Thursday	End, if applies:											
Dai dass	Start:											
Friday	End, if applies:											
Caturday	Start:											
Saturday	End, if applies:											
Sunday	Start:											

Case Number:

11) The statements made on this form are made under penalty of perjury as declared on form DV-120.

DV-200-INFO What Is "Proof of Personal Service"?

What is "service"?

Service is the act of giving your court papers to the other party in your case. There are different ways to serve the other party: in person, by mail, and others.

Why do I have to serve my legal papers?

Before a judge can grant a domestic violence restraining order (that can last up to five years), the person you want a restraining order against must know about your request and have a chance to go to court to explain their side. Also, if a restraining order is in place, the police cannot arrest the restrained person for violating the restraining order until the restrained person is served with the order.



What is "personal service"?

Personal service is when someone, known as a server, personally delivers your court papers to the other party.

In most cases, these forms must be served to the other party by personal service:

- ▶ Form DV-109:
- ▶ Form DV-100;
- ▶ Form DV-110;
- ► Form DV-120 (leave this form blank);
- Form DV-120-INFO; and
- ▶ Form DV-250 (leave this form blank).

Who can serve?

Any adult who is not protected by the restraining order can serve your court papers. You cannot serve your own court papers.



Some situations may be dangerous. Think about people's safety when deciding who you want to serve your papers.

A sheriff or marshal will serve your court papers for free. A registered process server is a business you pay to deliver papers. To hire a process server, look for "process server" on the internet or in the yellow pages.

How do I have my court papers served?

O Step 1: Choose a server

The person who gives your court papers to the other party is called a server. Your server must be at least 18-years-old. They must not be protected by the restraining order or involved in your case. This means that you cannot serve your own court papers.

Step 2: Have your server give your court papers to the other party

Give your server these instructions:

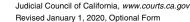
- 1 Before you serve the forms, note which forms you have, including the name of the form and the form number. See form DV-200 for a list of forms.
- 2 Find the person you need to serve. Make sure you are serving the right person by asking the person's name.
- 3 Give the person the papers. If the person refuses to take the papers, put them on the ground or somewhere next to the person. The person doesn't have to touch or sign for the papers. It is okay if they tear them up.
- 4 Fill out form DV-200 completely and sign.
- 5 File form DV-200 with the court or give form DV-200 to the person who is asking for the restraining order so they can file it.

O Step 3: File proof with the court

The court needs proof that service happened and that it was done correctly. If your server was successful, have your server fully complete and sign form DV-200. The person you want restrained does not sign anything.

Take form DV-200 to the court to file in your case as soon as possible. This information will automatically go into a restraining order database that police have access to.

If the sheriff or marshal served your court papers, they may use another form for proof besides form DV-200. Make sure a copy is filed with the court and that you get a copy.







When is the deadline to serve my court papers?

It depends. To know the exact date, you need to look at two items on form DV-109. Follow these steps:

Step 1: Look at the court date listed under (3) on page 1.



(Step 2: Look at the number of days written in (6) on page 2.



O Step 3: Look at a calendar. Subtract the number of days in (6) from the court date. That's the deadline to have your court papers served. It's okay to serve your court papers before the deadline.

If nothing is written in(6), you must have your court papers served at least five days before your court date.

What happens if I can't get my court papers served before the court date?

You will need to ask the court to reschedule (continue) your court date. Fill out and file form DV-115 and form DV-116. These forms ask the judge for a new court date and to make any temporary orders last until the end of the new court date.

If the judge gives you a new court date, the person you want restrained will have to be served with form DV-116, form DV-115, and the original papers you filed. You should keep a copy of form DV-115, form DV-116, and a copy of your original paperwork. That way, the police will know your orders are still in effect.

For more information on asking for a new court date, read form DV-115-INFO.

What if the other party is avoiding (evading) service?



If you've tried many times to serve the restrained person, and you can show the judge that the restrained person is avoiding (evading) service, you may ask the court to allow you to serve another way. If you want to make this request, at your first court date tell the judge details about your attempts to have the restrained person served. The judge may require a written statement for this.

Read form DV-205-INFO, What if the Person I Want Protection From is Avoiding (Evading) Service?, for more information.

DV-520-INFO Get Ready For Your Restraining Order Court Hearing

Make arrangements before your court hearing

• If you or a witness wants to attend court remotely (by phone or videoconference)

Check the court's website as soon as possible to see what you need to do to attend remotely. You can use www.courts.ca.gov/find-my-court.htm to find your court's website.

- **Court interpreter:** If you need an interpreter, use form INT-300 to request an interpreter or ask the court clerk how you can request one. You can also use this form to ask for an interpreter for a witness.
- **Childcare:** Find childcare because court may take all morning or afternoon, even all day. Some courts have a Children's Waiting Room, a safe place for children to wait while parents are in court. You can check with your court in advance to see if this is available.
- **Support person:** You can have someone attend court with you. The person you bring cannot speak for you but can sit next to you when your case is called (if you attend in person). If you attend by videoconference, your support person can also attend with you.
- **Disability accommodation:** You may use form MC-410 to request assistance. Contact the disability/ADA coordinator at your local court for more information.

Request for Accommodations



Assistive listening systems, computerassisted real-time captioning, or sign language interpreter services are available if you ask at least five days before the hearing. Contact the clerk's office or go to www.courts.ca.gov/forms.htm for Disability Accommodation Request (form MC-410). (Civil Code section 54.8.)

Bring evidence or witnesses to your court hearing

If you have evidence or witnesses, read the information below. Bringing evidence or witnesses is optional and not required. Your statements alone can be proof for your case. If you are the person asking for the restraining order you will have to convince the judge that abuse occurred. The judge will make a decision based on all evidence and statements made by both sides.

- Evidence: Evidence can include pictures, emails, medical records showing injuries, police reports, etc. If you have evidence, you will need to make it available to the judge and other side to see. Sometimes the judge cannot look at or consider certain documents. The judge will decide which documents can be included in your case. If you are attending court in person, bring three copies of your written evidence, if you have not already filed and served it on the other side. If you have evidence and want to attend your court date by phone or videoconference, contact your local self-help center for information on how to share your evidence with the judge and other side
- **Witnesses:** You can ask the judge to allow witnesses to speak at your court hearing. If you have a lot of witnesses, you may need to complete paperwork before your court hearing. Ask your local self-help center for more information.

DV-520-INFO Get Ready For Your Restraining Order Court Hearing

Tips for your court hearing

Plan what you want to say to the judge

It may help to plan out and make notes about what you want to say to the judge. If needed, you can use your notes for your court hearing. Read over the court papers in your case and write out anything else you want the judge to know. Focus on the facts and details that support your side of the story. Go over any papers you received from the other side. Try to understand what they are asking for and arguing in the case (their allegations). If you do not agree, tell the judge. Think about and write down how you want to defend against their arguments

Attend early and safely

Show up or call in to your hearing early. If you are attending online, practice using the technology, like Zoom, before your court date. If you are late, you may miss your case being called. If you might be late, try to call the court right away to let courtroom staff know that you will be late.

- ▶ If you attend in person, do not sit near or talk to the other person. If you are afraid of the other person, tell the officer who is in the courtroom.
- ▶ If you attend by videoconference, and you don't want the other side to see where you are or your phone number (if you call in), talk with an advocate about how to safely attend using videoconference. This may include using a virtual background or using another phone number to call in. You can contact the National Domestic Violence Hotline for free help. See page 4 for information.

Follow courtroom rules

Here are some common rules:

- Put your cellphone on silent mode, if you're attending in person.
- Do not eat or drink during your hearing, except for
- Do not wear a hat or sunglasses on your head.
- When speaking to the judge, call the judge "Your honor" or "judge."
- Don't interrupt anyone who is speaking.
- Wait until it's your turn to speak and let the judge know you want a chance to speak

What will happen during my case?

The judge will give both sides time to speak

Usually, the judge asks the person who wants the restraining order to talk first. No matter who talks first, you will both get a chance to speak. Attending court can be difficult and stressful but it is important not to talk over anyone. If you have something to say and it is not your turn, let the person finish talking and then ask the judge for permission to speak.

The judge will reschedule your court hearing or make a decision

- ► There are a few reasons why the judge may have rescheduled your court date. This is called a continuance. Here are some examples:
 - Person asking for the restraining order did not serve the other side in time (by the deadline).
 - The judge needs to set aside more time to hear your case.
 - If the restrained person has not filed a response (form DV-120) and asks for more time to prepare for the case, the judge must grant their request if they ask for one at the first court date.

If the judge reschedules your court date, the judge will usually extend the temporary restraining order, if one was granted. If the judge reschedules your court date, make sure you get a new order (form DV-116, Order on Request to Continue Hearing).

- ▶ If the restraining order is denied, this means that the judge has decided that there was not enough evidence to prove that abuse happened. This means that your restraining order case is finished and any temporary protection expires.
- ▶ If the restraining order is granted, this means that the judge has decided that there is enough evidence to prove that abuse happened. You should go over the restraining order to make sure you understand all the orders. See the next page for information on next steps.

What do I do after a restraining order is granted?

If you've had your day in court and the judge granted you a long-term restraining order, you may have a couple more steps to take. Make sure all steps are completed as soon as possible. If you do not, the police may not be able to enforce your restraining order.

Protected person:

- (1) Your restraining order will be on form DV-130, Restraining Order After Hearing. If you don't have a form DV-130 that is signed by the judge, check with the clerk to see if one was filed. If it has, ask for a copy. If one has not been filed, you will need to fill out:
 - Form DV-130 (required).
 - Form DV-140, Child Custody and Visitation Order (required if court made orders for your children).
 - Form FL-342, Child Support Information and Order Attachment, or form FL-343, Spousal, Domestic Partner, or Family Support Order Attachment, if the judge orders child support or spousal support.
- (2) Turn in your completed form(s) to the court clerk. The clerk will then give it to the judge to review and sign. You will need to pick it up once it is signed. Ask the court clerk when your forms will be ready. There is no fee for turning in this form, and you should receive some free copies.
- (3) Look at form DV-130 to see if the judge ordered you to serve the form by mail or in person. If you are ordered to serve the form by mail, this means your server only has to mail a copy of the restraining order. But, serving someone in person is always best. When you mail court papers, it may be hard to prove that the person actually received a copy especially if the person moves a lot. Learn more about service at: https://selfhelp.courts.ca. gov/DV-restraining-order/serve-longterm-order.

Restrained person:

- You must obey orders the judge makes. The orders will be on form DV-130, Restraining Order After Hearing. If you do not obey them, you could be arrested, or convicted of a crime.
- (2) If you have any prohibited items (firearms (guns), firearm parts, ammunition), you must bring all items to a licensed gun dealer or police. For more information, read form DV-800-INFO/JV-270-INFO, How Do I Turn In, Sell, or Store My Firearms, Firearm Parts, and Ammunition? The information is also available online at: www.selfhelp.courts.ca.gov/respondto-DV-restraining-order/obey-firearms-orders. Free help is also available at your local self-help center. Find your local court's self-help center at www.courts.ca.gov/selfhelp.

Get Ready For Your Restraining Order Court Hearing

What if I have a child with the other side?

If you ask for child custody or visitation (parenting time) orders, the judge may have you meet with a court professional to see if you and the other parent can agree on parenting time. This process is called "mediation." You can ask to meet separately and not with the other side in your case. Ask the court staff how you can make this request. For more information on mediation, go to: www.selfhelp.courts.ca.gov/child-custody/what-to-expect-mediation.

What happens if I don't attend the court hearing?

- ▶ If you asked for a restraining order and you do not attend the hearing, any protection you have in this case will expire. If the other side attends the hearing and you don't, the judge could make some orders against you, like lawyer's fees. To get another restraining order, you would have to fill out and file a new set of forms. If you've changed your mind and no longer want a restraining order, talk with self-help center staff or a lawyer.
- ▶ If someone asked for a restraining order against you, and you do not attend the hearing, a judge may grant a restraining order against you without hearing your side. The order can last for up to five years, and can include orders regarding children or property that you have with the person asking for protection.

Information about the court process is also available online

https://selfhelp.courts.ca.gov/DV-restraining-order/process.

Where can I find a self-help center?

Find your local court's self-help center at www.courts.ca.gov/selfhelp. Self-help center staff will not act as your lawyer but may be able to give you information to help you decide what to do in your case.

Where can I find other help?

The National Domestic Violence Hotline provides free and private safety tips. Help is available every day, 24 hours a day, and in over 100 languages. Visit online at *www.thehotline.org* or call 1-800-799-7233; 1-800-787-3224 (TTY).

DV-530-INFO

How to Enforce Your Restraining Order

Report a violation to the police

Now that you have a domestic violence restraining order, you may need to enforce it if the restrained person violates the order. Enforce usually means to call the police to report a violation. To have the police enforce your order, call 911. If the restrained person has firearms (guns), "ghost guns" (a homemade or unregistered gun), or other weapons, make sure to tell the police.

What can the police do?

The police can arrest the restrained person for violating the restraining order. Based on your report of the violation, the district attorney or prosecutor can charge the restrained person with a crime. If you have questions about a case or whether a criminal case was filed, you can call the District Attorney's Office in your county, or the county where the violation happened. The restrained person can go to jail or pay a fine if convicted of violating your restraining order.

Ask the judge to act on the violation

Violating the restraining order means that the restrained person did not obey the judge's order. This could have consequences for the restrained person. For example, if you have a child with the restrained person, a violation could affect the restrained person's parenting time with your child. You can ask the judge to change custody or visitation orders because of the violation. You can also ask the judge to order the restrained person to pay you or the court money as "sanctions" or to hold the restrained person "in contempt of court," and the restrained person can be ordered to pay money to the court, do community service, and/or spend up to five days in jail per violation. For more information about what a judge can do, contact your local self-help center or talk to a lawyer. For more information about selfhelp centers, see page 2.

What form is my restraining order on?

Here are some examples:

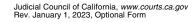
- DV-130
- DV-110
- DV-730
- DV-116
- CR-160
- EPO-001

Keep a copy of your restraining order with you

You should have a copy of your restraining order with you at all times. Make sure it is the **most recent** restraining order and still in effect (not expired). If you have more than one, have a copy of each one. If you have a cellphone, use your cellphone to take a picture of all the pages so you always have proof of it. If the restrained person was not at the court hearing, make sure you have a copy of the proof of service form too. The proof of service proves that the restrained person knows about the restraining order and must follow the order.

What if the judge granted orders to protect my children?

You can give a copy of the restraining order to any place that your child will be. If the restrained person is not allowed to have access to your child's medical records, school records, or other information, make sure to let your child's providers know right away. It may be a good idea to change your passwords to any shared online accounts, and update your contact information with those providers.





DV-530-INFO

How to Enforce Your Restraining Order

Give copies of the order to other people

If you want other people to know about your restraining order and help you enforce it, give them a copy. This is optional and should only be done if it is safe to do so. Here are some examples:

- Your child's school or childcare, if your restraining order protects your child.
- Other people protected by your restraining order, when appropriate.
- Your employer, if you are worried about being harassed or abused at work.
- Local police department: Giving a copy to your local police department is optional because all law enforcement agencies have access to restraining orders through a law enforcement database.

What if I have more than one restraining order against the same person?

Keep a copy of all active restraining orders with you. If you call the police to enforce the order, the police will need to follow the rules of enforcement (see "Priority of Enforcement" listed on the back of forms DV-110, DV-130, and CR-160). If you have questions about any of the orders, contact your local self-help center or talk to a lawyer.

Where can I find a self-help center?

Find your local court's self-help center at www.courts.ca.gov/selfhelp. Self-help center staff will not act as your lawyer but may be able to give you information to help you decide what to do in your case, and help you with the forms.

Where can I find other help?

The National Domestic Violence Hotline provides free and private safety tips. Help is available every day, 24 hours a day, and in over 100 languages. Visit online at www.thehotline.org or call 1-800-799-7233; 1-800-787-3224 (TTY).

	DV-200 Proof of Personal Service	Clerk stamps date here when form is filed.
1	Name of Party Asking for Protection:	
2	Name of Party to Be Restrained:	
3	Notice to Server The server must: • Be 18 years of age or older. • Not be listed in items 1 or 8 of form DV-100, Request for Domestic Violence Restraining Order. • Give a copy of all documents checked in 4 to the restrained party in 2 (You cannot send them by mail). Then complete and sign this form, and give or mail it to the person in 1.	Fill in court name and street address: Superior Court of California, County of
4	I gave the party in ② a copy of all the documents checked: a. □ DV-109 with DV-100 and a blank DV-120 (Notice of Court Hearing; Request for Domestic Violence Restraining Order; blank Response to Request for Domestic Violence Restraining Order) b. □ DV-110 (Temporary Restraining Order) c. □ DV-105 and DV-140 (Request for Child Custody and Visitation Orded d. □ FL-150 with a blank FL-150 (Income and Expense Declaration) e. □ FL-155 with a blank FL-155 (Financial Statement (Simplified)) f. □ DV-115 (Request to Continue Hearing) g. □ DV-116 (Order on Request to Continue Hearing) h. □ DV-130 (Restraining Order After Hearing) i. □ Other (specify):	Court clerk fill in case number when form is filed. Case Number: ers, Child Custody and Visitation Order)
5	I personally gave copies of the documents checked above to the party in 2 a. Date: b. Time: a.m. [p.m.
6	c. At this address: State:State:	Zip:
	Address: State: City: State: Telephone: (If you are a registered process server): County of registration: Registration number of the process server.	Zip:
7	Server's Signature I declare under penalty of perjury under the laws of the State of California t correct. Date:	hat the information above is true and
	Type or print server's name Server to sign he	re